

#### COUNTY BOARD OF SUPERVISORS

#### NOTICE OF MEETING

NOTE: UNDER THE KENOSHA COUNTY BOARD OF RULES OF PROCEDURE ANY REPORT, RESOLUTION, ORDINANCE OR MOTION APPEARING ON THIS AGENDA MAY BE AMENDED, WITHDRAWN, REMOVED FROM THE TABLE, RECONSIDERED OR RESCINDED IN WHOLE OR IN PART AT THIS OR AT FUTURE MEETINGS. NOTICE OF SUCH MOTIONS TO RECONSIDER OR RESCIND AT FUTURE MEETINGS SHALL BE GIVEN IN ACCORDANCE WITH SEC. 210(2) OF THE COUNTY BOARD RULES. FURTHERMORE, ANY MATTER DEEMED BY A MAJORITY OF THE BOARD TO BE GERMANE TO AN AGENDA ITEM MAY BE REFERRED TO THE PROPER COMMITTEE. ANY ITEM SCHEDULED FOR THE FIRST OF TWO READINGS IS SUBJECT TO A MOTION TO SUSPEND THE RULES IN ORDER TO PROCEED DIRECTLY TO DEBATE AND VOTE. ANY PERSON WHO DESIRES THE PRIVILEGE OF THE FLOOR PRIOR TO AN AGENDA ITEM BEING DISCUSSED SHOULD REQUEST A COUNTY BOARD SUPERVISOR TO CALL SUCH REQUEST TO THE ATTENTION OF THE BOARD CHAIRMAN.

**NOTICE IS HEREBY GIVEN** the **Annual Meeting** of the Kenosha County Board of Supervisors will be held on Tuesday, the **21st of April at 7:30PM.,** in the County Board Room located in the Administration Building. The following will be the agenda for said meeting:

- A. Call To Order By Chairman Esposito
- B. Pledge Of Allegiance
- C. Roll Call Of Supervisors
- D. Citizen Comments

In keeping with the CDC's recommendations on social distancing, members of the public are asked NOT to attend the meeting in person. The meeting will be accessible for public monitoring by calling 1-408-418-9388 and using Access Code 969 063 276 or as a livestream at HTTPS://WWW.KENOSHACOUNTY.ORG/1407/LIVE-VIDEO-STREAM. Citizens wishing to make a public comment are strongly encouraged to submit such

comments in writing to REGI.BACHOCHIN@KENOSHACOUNTY.ORG before 4:30 pm on Tuesday, April 21, 2020.

- E. Announcements Of The Chairman
- F. Communication From The County Executive Declaration Of Emergency
- G. Supervisor Reports
- H. NEW BUSINESS
- I. Ordinance One Reading

15. From The Planning, Development & Extension Education Committee An Ordinance Regarding HC1 LLC (Owner) Requesting A Rezoning From R-4 Urban Single-Family Residential & C-1 Lowland Resource Conservancy To R-4 Urban Single-Family Residential & C-1 Lowland Resource, Town Of Wheatland

Documents:

#### ORD HC1 LLC REZONE.PDF

J. Resolution - One Reading

83. Resolution To Approve The Re-Appointment Of Ellen Kupfer To The Human Services Board

Documents:

#### ELLEN KUPFER.PDF

84. From The Finance & Administration Committees A Resolution To Approve The Appointment Of Michelle Miloslavic To The Kenosha County Library System Board

Documents:

#### RES MILOSLAVIC.PDF

87. From The Finance & Administration Committee A Resolution Regarding The 2019-2020 Carry Over And Annual Closeout (2/3 Vote At County Board)

Documents:

#### **RES 2019 CLOSEOUT CARRYOVER.PDF**

88. A Resolution From The Judiciary & Law Enforcement/Finance & Admin Committees: Request To Approve The Appointment Of Thomas Santarelli To The Kenosha County Civil Service Commission

Documents:

#### RES SANTARELLI.PDF

89. From The Planning, Development & Extension Education Committee A Resolution Annual Report "A Multi-Jurisdictional Plan For Kenosha County: 2035, 2019 Annual Report

Documents:

#### RES COMP PLAN 2019 ANNUAL REPORT.PDF

90. From The Public Works & Facilities And Finance & Administration Committees A Resolution Authorizing Director Of Parks To Apply For Grant Funding From The Wi Dept. Of Natural Resources (WDNR) Which Will Be Used For Stream Restoration Work On The Pike River Within Petrifying Springs Park

Documents:

#### RES DPW DNR GRANT PETS PARK.PDF

91. From The Public Works & Facilities And Finance & Administration Committees A Resolution Authorizing Director Of Parks To Apply For Grant Funding From The Wi Dept. Of Natural Resources (WDNR) Which Will Be Used To Develop Trails And Construct Park Access In KC Veterans Memorial Park (KCVMP)

Documents:

#### RES VETERANS MEML GRANT.PDF

- K. Approval Of April 8, 2020 Minutes By Supervisor Rose
- L. Adjourn Sine Die





County

#### BOARD OF SUPERVISORS

ORDINANCE NO.

Subject: HC1 LLC, 1551 Richmond Rd., Twin Lakes, WI 53181 (Owner), Kenosha County Planning, Development & Extension Education Committee, 19600 75th Street, Suite 185-3, Bristol, WI 53104 (Sponsor), requesting a rezoning from R-4 Urban Single-Family Residential & C-1 Lowland Resource Conservancy to R-4 Urban Single-Family Residential & C-1 Lowland Resource on Tax Parcel #95-4-119-112-1112 located in the NW ¼ of Section 11, T1N, R19E, Town of Wheatland.

2nd Correction  Resubmitted
Date Resubmitted:
Legal Note Attached
Signature: hely M. Dueller

AN ORDINANCE TO AMEND CHAPTER 12 OF THE MUNICIPAL CODE OF KENOSHA COUNTY, WISCONSIN, WITH REFERENCE TO ZONING

That the map referred to in Section 12.02-10 of the Kenosha County General Zoning and Shoreland/Floodplain Zoning Ordinance be amended as follows:

That the zoning of Tax Parcel #95-4-119-112-1112 located in the NW <sup>1</sup>/<sub>4</sub> of Section 11, T1N, R19E, Town of Wheatland, be changed as follows:

from R-4 Urban Single-Family Residential & C-1 Lowland Resource Conservancy to R-4 Urban Single-Family Residential & C-1 Lowland Resource

HC1 LLC (Owner) PDEEC (Sponsor) Ordinance – HC1 LLC (Owner), PDEEC (Sponsor) – Rezoning March 17, 2020 Page 2

**Description:** See Exhibit #1 (attached).

This description is intended to extend to the center of all roads.

Approved by:

PLANNING, DEVELOPMENT				
& EXTENSION EDUCATION				
COMMITTEE	Aye	<u>No</u>	<u>Abstain</u>	Excused
Erin Moecker Erin Decker, Chair	ø			
John Poole, Vice Chair				
V				
*. 				P
Michael Skalitzky				/
Fach Roginguez	P			
Mark Nordigian	P			

PDDATA\ORDINANCES\2020 Ordinances\03-2020 HC1 LLC Rezone.doc

#### KENOSHA COUNTY PLANNING, DEVELOPMENT & EXTENSION EDUCATION COMMITTEE



#### **REZONING SITE MAP**

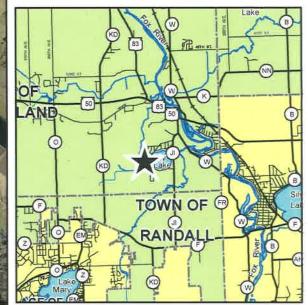
PETITIONER(S): HC1 LLC (Owner), Kenosha County Planning, Development & Extension Committee (Sponsor)

LOCATION: NW 1/4 of Section 11 Town of Wheatland

TAX PARCEL(S): #95-4-119-112-1112

#### **REQUEST:**

Requesting a rezoning from R-4 Urban Single-Family Residential District & C-1 Lowland Resource Conservancy District to R-4 Urban Single-Family Residential District & C-1 Lowland Resource Conservancy District.





#### **ENOSHA COUN BOARD OF SUPERVISORS**

**RESOLUTION NO.** 

Subject: RESOLUTION TO APPROVE THE RE-A HUMAN SERVICES BOARD	APPOINTMENT OF ELLEN KUPFER TO THE
Original 🖾 Corrected 🗆	2nd Correction  Resubmitted
Date Submitted: March 3, 2020	Date Resubmitted:
Submitted By: Human Services Committee	
Fiscal Note Attached	Legal Note Attached
Prepared By: John T. Jansen	Signature:

WHEREAS, pursuant to County Executive Appointment 2019/20-31, the County Executive has reappointed Ellen Kupfer to serve on the Human Services Board and

WHEREAS, the Human Services Committee has reviewed the request of the County Executive for confirmation of the re-appointment of the above named to serve on the Human Services Board and is recommending to the County Board the approval of this appointment,

**NOW, THEREFORE, BE IT RESOLVED** that the Kenosha County Board of Supervisors confirms the re-appointment of Ellen Kupfer to the Human Services Board. Her appointment shall be effective immediately and continue until the 31st Day of December 2022, or until a successor is appointed by the County Executive and confirmed by the Kenosha County Board of Supervisors. Ellen Kupfer will serve without pay and will be succeeding herself.

HUMAN SERVICES COMMITTEE:	<u>Aye</u>	<u>Nay</u>	<u>Abstain</u>	Excused
Willen Groly	Ð			
William Grady Chairman	Ø			
Andy Berg, Vice Chairman		Z		
Laura Belsky E. Com	U			
David Celebre	₫X			
Amy Maurer				Ø
Gabe Nudo	<b>⊡</b>			
ZachRodriguez				



#### **COUNTY OF KENOSHA**

**OFFICE OF THE COUNTY EXECUTIVE** Jim Kreuser, County Executive 1010 – 56<sup>th</sup> Street, Third Floor Kenosha, Wisconsin 53140 (262) 653-2600 Fax: (262) 653-2817

#### ADMINISTRATIVE PROPOSAL

#### COUNTY EXECUTIVE APPOINTMENT 2019/20-31

#### **RE: KENOSHA COUNTY HUMAN SERVICES BOARD**

#### TO THE HONORABLE KENOSHA COUNTY BOARD OF SUPERVISORS:

Placing special trust in her judgment and based upon her qualifications, I hereby submit to the Honorable Kenosha County Board of Supervisors for its review and approval the name of

Ms. Ellen Kupfer 3701 75<sup>th</sup> Street Kenosha, WI 53142

to serve three-year term on the Kenosha County Human Services Board beginning immediately upon confirmation of the County Board and continuing until the 31<sup>st</sup> day of December, 2022 or until a successor is appointed by the County Executive and confirmed by the Kenosha County Board of Supervisors.

Since her last appointment, Ms. Kupfer attended 18 of the 22 meetings held. Her 4 absences were excused.

Ms. Kupfer will serve without pay. Ms. Kupfer will be succeeding herself.

Respectfully submitted this 30<sup>th</sup> day of January, 2020.

in Greuser

Jim Kreuser Kenosha County Executive

#### COUNTY OF KENOSHA OFFICE OF THE COUNTY EXECUTIVE JIM KREUSER

#### **APPOINTMENT PROFILE** KENOSHA COUNTY COMMISSIONS, COMMITTEES, & BOARDS

(Please ty	pe or print)					
Name:	211en First		Marie Middle		Kupfe Last	ζ¢
Residence	e Address:	3701 - 175	St.	Kenosha		53142
Previous A	Address if a	bove less than	5 years:			
Occupatio	on:2	ettred Company			Title	
Business .	Address:					
Telephone	e Number:	Residence 26	»Z-496-1	855	Busines	s
Daytime 7	Felephone N	Number: 5	ane			
Mailing A	ddress Pref	erence: Busin	ness ( )	Reside	ence (V)	·
Email Add	dress:K	upfer 17e	@ aol	com		
		one business v Yes ( )			a County	Government in the
If yes, plea	ase attach a	detailed docu	ment.			
charitable board or si	groups, lab taff affiliati	or, business or on.	r profession	al organizati	ion, and i	ganizations, social or ndicate if it was a h. force, Mental
		0				

Special Interests: Indicate organizations or activities in which you have a special interest but may not have been actively involved. Forund Kenosha

\*If more space is needed, please attach another sheet.

Kenosha County Commissions, Committees, & Boards Appointment Profile - Page 2

Nominee's Supervisory District John O'Day Governmental Services: List services with any governmental unit. Sur frond Opiod + Mental Hearth Jack Current member of Human Services Balad. Since 2015

<u>Additional Information</u>: List any qualifications or expertise you possess that would benefit the Board, Committee, Commission, etc.

Knowledge of community & resources. Current makes of Human Schuces Baril.

<u>Conflict Of Interest</u>: It would be inappropriate for you, as a current or prospective appointee, to have a member of your immediate family directly involved with any action that may come under the inquiry or advice of the appointed board, commission, or committee. A committee member declared in conflict would be prohibited from voting on any motion where "direct involvement" had been declared and may result in embarrassment to you and/or Kenosha County.

Ellin M. Kupfer

Signature of Nominee

1-14-2020

Date

Please Return To: Kenosha County Executive 1010 – 56th Street Kenosha, WI 53140

(H	For Office Use Only)	
Appointed To: Comr	nission/Committee/Board	
Term: Beginning	Ending	
Confirmed by the Kenosha County	Board on:	
New Appointment	Reappointment	
kin L. W. E. H.	Previous Terms:	
1 4 2020		



#### County

#### BOARD OF SUPERVISORS

#### RESOLUTION NO.

Michelle Miloslavic to the Kenosha County Library
2nd Correction  Resubmitted
Date Resubmitted:
Legal Note Attached
Signature: Dave In Tappa

- WHEREAS, pursuant to County Executive Appointment 2019/20-32, the County Executive has appointed Michelle Miloslavic to serve on the Kenosha County Library System Board; and
- WHEREAS, the Finance & Administration Committee has reviewed the request of the County Executive for confirmation of his appointment of the above-named to serve on the Kenosha County Library System Board and is recommending to the County Board the approval of the appointment.
- NOW, THEREFORE BE IT RESOLVED, that the Kenosha County Board of Supervisors confirms the appointment of Michelle Miloslavic to the Kenosha County Library System Board. Ms. Miloslavic's appointment shall be effective immediately and continue until the 31<sup>st</sup> day of December, 2022 or until a successor is appointed by the County Executive and confirmed by the Kenosha County Board of Supervisors. Ms. Miloslavic will serve without pay. Ms. Miloslavic will be succeeding herself.

Resolution – Appointment of Michelle Miloslavic to the Kenosha County Library System Board 2019/20-32 Page 2

Approved by:

	FINANCE/ADMINISTRATION COMMITTEE	Aye	<u>No</u>	<u>Abstain</u>	Excused
	Terry Rose, Chairman	X			
	Ronald Frederick	₽¥,			
	Jeffrey Gentz				
	Edward D. Kubidn Ed Kubicki	X			
/	John O'Day	P			
/	John Poole	K			
	Jeff Wamboldt				
/	V				

F:\Finance\_Administration Committee\RESOLUTIONS\_ORDINANCES\RES 2020 Miloslavic Appt. Library Board.doc



#### **COUNTY OF KENOSHA**

**OFFICE OF THE COUNTY EXECUTIVE** Jim Kreuser, County Executive 1010 – 56<sup>th</sup> Street, Third Floor Kenosha, Wisconsin 53140 (262) 653-2600 Fax: (262) 653-2817

#### **ADMINISTRATIVE PROPOSAL**

#### **COUNTY EXECUTIVE APPOINTMENT 2019/20-32**

#### **RE: KENOSHA COUNTY LIBRARY SYSTEM BOARD**

#### TO THE HONORABLE KENOSHA COUNTY BOARD OF SUPERVISORS:

Placing special trust in her judgment and based upon her qualifications, I hereby submit to the Honorable Kenosha County Board of Supervisors for its review and approval the name of

Ms. Michelle Miloslavic 8560 26<sup>th</sup> Avenue Kenosha, WI 53143

to serve on the Kenosha County Library System Board beginning immediately upon confirmation of the County Board and continuing until the 31<sup>st</sup> day of December, 2022 or until a successor is appointed by the County Executive and confirmed by the Kenosha County Board of Supervisors.

Since her last appointment in 2018, Ms. Miloslavic has attended 6 of the 7 meetings held. Her one absence was excused.

Ms. Miloslavic will serve without pay. Ms. Miloslavic will be succeeding herself.

Respectfully submitted this 27<sup>th</sup> day of February, 2020.

in Kreuger

Jim Kreuser Kenosha County Executive

#### COUNTY OF KENOSHA OFFICE OF THE COUNTY EXECUTIVE JIM KREUSER

#### APPOINTMENT PROFILE KENOSHA COUNTY COMMISSIONS, COMMITTEES, & BOARDS

(Please type or print)

Name: Michelle Braun Miloslavic First Middle Last
Residence Address: 4103-83 cel St., Kenosha, WI 53142
Previous Address if above less than 5 years:
Occupation: <u>KMSD/Tremper</u> teacher Company Title
Business Address: 8560-26th Ave, Kenosha, WI 53143
Telephone Number: Residence 242-842-0112 Business 22-359-2200
Daytime Telephone Number: 262-945-7684
Mailing Address Preference: Business ( ) Residence (
Email Address: Misomilo@ Gol.com
Do you or have you done business with any part of Kenosha County Government in the past 5 years? Yes ( ) No (

If yes, please attach a detailed document.

<u>Affiliations</u>: List affiliations in all service groups, public service organizations, social or charitable groups, labor, business or professional organization, and indicate if it was a board or staff affiliation.

KPL Boarchof Trustees - Trustee

Special Interests: Indicate organizations or activities in which you have a special interest but may not have been actively involved.

\*If more space is needed, please attach another sheet.

Kenosha County Commissions, Committees, & Boards Appointment Profile - Page 2

Nominee's Supervisory District

Governmental Services: List services with any governmental unit. None

Additional Information: List any qualifications or expertise you possess that would benefit the Board, Committee, Commission, etc.

Conflict Of Interest: It would be inappropriate for you, as a current or prospective appointee, to have a member of your immediate family directly involved with any action that may come under the inquiry or advice of the appointed board, commission, or committee. A committee member declared in conflict would be prohibited from voting on any motion where "direct involvement" had been declared and may result in embarrassment to you and/or Kenosha County.

Signature of Nominee

2/11/2020 Date

Please Return To: Kenosha County Executive 1010 – 56th Street Kenosha, WI 53140

(For Office Use Only) . . 100

Appointe	ed lo:	-

Commission/Committee/Board

Term: Beginning Ending

Confirmed by the Kenosha County Board on:

New Appointment

Reappointment

Previous Terms:

#### KENOSHA COUNTY BOARD OF SUPERVISORS

RESOLUTION NO.

Subject: 2019 TO 2020 CARRYOVER AND ANNUAL CLOSEOUT RESOLUTION					
Original_x Corrected_ 2nd Correction Resubmitted					
Date Submitted: April 16, 2020 Date Resubmitted:					
Submitted By: Finance Committee					
Fiscal Note Attached Yes Legal Note Attached					
Prepared By: Barna Bencs, Finance	Signature:				

WHEREAS, certain projects were authorized by the County Board in the prior year's budget, and

WHEREAS, it is necessary to carryover these funds to complete these projects, and

WHEREAS, the Information Technology ERP Capital project has been completed and the capital financing secured with the borrowing in August 2019, and

Now, Therefore Be It Resolved, that these funds be carried over from 2019 to 2020, and that the 2020 budget be adjusted as shown in the attached fiscal notes which detail the source and application of funds to be carried forward and are incorporated by reference, and

Be It Further Resolved, that it is the policy, desire, and intent of the Kenosha County Board that each appropriation unit of this budgetary amendment for which funds have been appropriated be carried out as if adopted by separate resolution and as necessary to carry out the public intent. The funds are made available and, unless amended by law or action by the County Board through budgetary transfers, no monies appropriated for any one purpose in any one appropriation unit can be used for any other purpose in any other appropriation unit without prior approval of the Kenosha County Board. The Finance Committee is authorized to approve transfers

#### not to exceed \$1,000.00, and

Be It Further Resolved, that all expenditures appropriated are not to exceed funded monies in the budget or this amount without prior approval of the County Board; and

Be It Further Resolved, that the Information Technology 2019 capital budget expenditure line item be amended per the attached budget modification which is incorporated by reference.

#### 2019 TO 2020 CARRYOVER AND ANNUAL CLOSEOUT RESOLUTION

Respectfully Submitted,

#### FINANCE/ADMINISTRATION COMMITTEE

Nay <u>Abstain</u> <u>Aye</u> da D D Terry Rose, Chairman 0 0 3 D D Ronald J. Frederick, Vice Chair D о Edward Kubicki D 0 Jeff Wamboldt Ć C 0 0 John O'Day B D 0 John/Poole ð 0 0 Jeffery Gentz

#### KENOSHA COUNTY YEAR-END CLOSE-OUT & CARRYOVER RESOLUTION FOR THE FISCAL YEAR ENDING DECEMBER 31, 2019

#### 2019 General Fund Year-End Forecast

In 2019, the County's general fund closed with a balance of approximately \$19.84 million or \$8.09 million over the County general fund reserve policy minimum threshold. This year end balance is 28.71% of the unaudited 2019 General Fund operating expenditures of \$69.11 million.

Prior Year Unassigned Reserves	<b>Mar F/A Meeting</b> \$18,718,617	<b>Year End 2019</b> \$18,718,617
Items causing increase to the General Fund		
Sales Tax revenue surplus Decrease in Tax Delinquencies net of Profit/Loss Tax Deed Sale revenues Workers Compensation Insurance surplus Miscellaneous operating expenditures/revenues surplus Human Services - Institute Placements net against Medicaid revenue surplus Public Works operating expenditures/revenue surplus Circuit Court/County Clerk/Register of Deeds revenue surplus Sheriff - operating expenditures/revenue surplus	\$1,103,600 791,000 599,000 771,400 0 300,000 75,500 143,000	\$1,103,600 995,000 599,285 586,085 385,000 222,500 95,500 59,000
Total increases to General Fund	\$3,783,500	\$4,045,970
Items causing decrease to the General Fund		
Health Insurance deficit Treasurer Tax Delinquency and Interest on Taxes revenue deficit Vacancy Liability Insurance deficit Reserves to fund budget approved one time expenditures permitted by Reserve policy Federal Inmate Housing/Other KSD revenue deficit	(\$1,043,000) (760,000) (328,000) (313,000) (290,000) 68,000	(\$1,042,803) (760,000) (328,000) (312,974) (290,000) (190,000)
Total net reduction to Fund Balance	(\$2,666,000)	(\$2,923,777)
Projected year-end unassigned fund balance	\$19,836,117	<u>\$19,840,810</u>
Less: County Board minimum requirement of 17% of General Fund Expenditures	\$11,982,234	\$11,748,884
Amount over 17% Minimum	\$7,853,883	\$8.091.926
Projected Year-End Unassigned General Fund Balance	\$19,836,117	\$19,840,810
Increase in General Fund Over Year Prior	1,117,500	1,122,193
General Fund Expenditures	\$70,483,728	\$69,111,083
Unassigned Reserves as a Percentage of General Fund Expense	28.14%	28.71%

Health Insurance Surplus/(Deficit) 2005 - 2019 Budget Years

Year-End

	5					
	Internal Service			ISF Year-End	Vacancy	Net Year-End
	Fund Adopted	Internal Service	Internal Service	(Chargeback)	Surplus	Final Surplus
	Budget	Fund Revenues	Fund Expenses	Credit	(Deficit)	(Deficit)
2005	16,005,639	15,905,462	13,728,052	2,177,410	228,418	2,405,828
2006	17,370,393	16,955,387	15,142,184	1,813,203	399,044	2,212,247
2007	17,875,593	17,746,979	16,359,146	1,387,833	634,169	2,022,002
2008	18,359,029	18,023,656	17,489,511	534,145	645,641	1,179,786
2009	19,324,896	19,578,257	18,205,270	1,372,987	545,567	1,918,554
2010	19,975,551	19,860,817	18,124,476	1,736,341	614,099	2,350,440
2011	19,245,383	20,282,339	22,316,472	(2,034,133)	(112,585)	(2,146,718)
2012	20,298,822	20,092,719	20,525,897	(433,178)	1,307,049	873,871
2013	20,506,707	18,664,053	18,228,523	435,530	1,417,469	1,852,999
2014	20,106,460	19,211,847	20,118,003	(906,156)	831,711	(74,445)
2015	20,395,124	20,136,198	22,165,336	(2,027,385)	283,617	(1,743,768)
2016	21,094,773	20,057,109	24,185,819	(4,128,710)	561,544	(3,567,166)
2017	23,298,803	21,763,333	23,147,127	(1,383,794)	679,359	(704,435)
2018	23,537,081	22,290,156	24,208,257	(1,918,101)	511,151	(1,406,950)
2019	24,399,685	22,714,366	25,366,632	(2,652,266)	1,304,352	(1,347,914)

2019 Health Insurance ISF Revenue Deficit Offset Vacancy Surplus Allocated-Brkside/Willowbr/Golf (Fund 600/620/640)	(2,652,266) 1,304,352 305,111
Net Effect to General Fund	(1,042,803)
Appropriation/Revenue Surplus	1,042,803
Net Budgetary Overdraft	0

Attachment to 2019 Carryover Resolution				2019 Source Sub Ma	urce Main			4	2020 Application Sub Main	ication Main		2019 Source
<u>Ceneral Fund</u> Ceneral Fund Register of Deeds	Account	<u>Fund</u> <u>Division</u>		=1	Account	Project	Fund Division		<u>Division</u>	Account	Project	Amount
s officeed changed ordering policy to one time per year funds to pay entire invoice in 2020	Printing/Duplication	100	170	1710	531300		100	170	1710	531300		1,460
projects in 2020 - Hunden June	Contractual Services	100	760	7600	529900		100	760	7600	529900		48,000
Carryover funds to complete projects in 2020	<ul> <li>Other Professional Services</li> </ul>	100	820	8200	521900		001	820	8200	521900		29,000
Total General Fund - Fund 100							To	Total Fund 100			1.11	78,460
Capital Projects - Parks Excess Pets building funds to be used for Kenosha County Veteran's Memorial Park improvements	Stand Improvements	114	760	7850	582100		411	760	7850	582100 00	582100 003385-002-015	100,000
Total Capital Projects - General Fund 411							L	Total Fund 411			(~1	S 100,000
Brookside Care Center Repurpose funds left over from purchase of 2018 van to Aviary for Memory Care and resident TVs	Motorized Vehicles >\$5,000	608 608	605 605	6080 6080	581390 581390		600 600	605 605	6020 6050	529900 530010		8,697 2,000
Carry over funds to purchase refrigerator for breakroom - 2222 - )	Machy/Equip>\$100<\$5000	600	605	6050	530050		600	605	6050	530050		2,300
Total Brookside Care Center - Fund 600							To	Total Fund 600	Q			S 12,997
<b>Brookside Capital Outlay</b> Unspent funds for bed replacements and lamps. equipment, elevator improvements, and building renovations repurposed to Doors, windows, sinks, and flooring, a Tilt Skillet for Dietary, Artwork for Rehab rooms, and a washing machine and dryer	Furniture/Fixtures>55000 Building Improvements Furniture/Fixtures>55000 Machinery/Equipment>55000 Machinery/Equipment>55000 Purch/Plan/Design/Construct	608 608 608 608 608 608	605 605 605 605 605	6080 6080 6080 6080 6080 6080	580010 582200 580010 580050 582250 582250		608 608 608 608 608 608	605 605 605 605 605 605	6080 6080 6080 6080 6080 6080 6080	580010 582200 582200 582200 580050 580050		20,000 11,000 48,500 10,520 34,398 4,009
Total Brookside Capital - Fund 608							Te	Total Fund 608	80			S 128,427
Highway Capital Outlay Repurpose surplus tractor funds for liquid dispensing unit	Matorized Vehicles>\$5000	1112	700	7090		581390 003389-012-001	117	700	0607	281390		50,000
Total Highway Capital - Fund 608 Summary of Resolution Carryovers							Te	Total Fund 711	1			\$ 50,000
Fund 100	\$ 78,460											
Fund 411	\$ 100,000											

Page 4

50,000 369,884

5

Fund 711 Grand Total

Fund 600 Fund 608

12,997 128,427

		(D)	<i>۱</i> ه
12/30/2019	NSFER (9) (9) BAL AVAIL BAL AVAIL		2019 Burrowed Burrowed
G/L DATE ENTRY DATE	AFTER TRANSFER (8) BUDGET BA BUDGET BA 1,545,000	REVISED BUDGET 1,545,000	
	(7) ACTUAL EXPENSES 1,545,000 1,545,000.00		lumns: information as req nange requested t as adopted by the (original budget v t of date quested modificati ple after transfer ((
DOCUMENT # BATCH # ¢in 2019	(6) CURRENT BUDGET 0	CURRENT BUDGET 0	<ul> <li>Please fill in all columns:</li> <li>(1) &amp; (2) Account information as required</li> <li>(3) &amp; (4) Budget change requested</li> <li>(5) Original budget can adopted by the board</li> <li>(6) Current budget (original budget w/past mods.)</li> <li>(7) Actual expenses to date</li> <li>(8) Budget after requested modifications</li> <li>(9) Balance available after transfer (col 8 - col 7).</li> </ul>
E E tith capital financing	(5) ADOPTED BUDGET 0	ADOPTED BUDGET 0	
Appropriate budget for close-out of ERP Project funded with capital financing in 2019	E REQUESTED (4) DECREASE (-)	REVENUE INCREASE (-) 1,545,000 1,545,000.00	Date COUNTY EXECUTIVE:
TION FORM	BUDGET CHANGE REQUESTED (3) (4) EXPENSE INCREASE (+) DECREASE (-) 1,545,000	REVENUE DECREASE (+)	1.545,000.00 MODIFICATION.
ICATION FORM		SUB MAIN DIVISION ACCUNT 0480 440000 0480 REVENUE TOTALS	PROVAL FOR BUDGET FINANCE DIRECTOR: (required) Date
DGET MODII ology [RED]:	(2) (2) (2) (2) (3) (1) (2) (2) (3) (3) (3) (4) (3) (4) (3) (4) (3) (4) (3) (4) (3) (4) (3) (4) (3) (4) (3) (4) (3) (4) (3) (4) (4) (3) (4) (3) (4) (4) (3) (4) (4) (4) (4) (4) (4) (4) (4		AL) OF APPROVA FINANC (requ Date Date
SE/REVENUE BUDGE Information Technology FICATION (REQUIRED)	FUND DIVISION 411 040	FUND DIVISION 411 040	TAL + REV TOTA QUIRED LEVELS
KENOSHA COUNTY EXPENSE/REVENUE BUDGET MODIFICATION FORM         DEPT/DIVISION:       Information Technology       Coloration         PURPOSE OF BUDGET MODIFICATION (REQUIRED):       Appropriate budget	(1) ACCOUNT DESCRIPTION EXPENSES Computer Hardware/Software	REVENUES Bonding	COLUMN TOTALS (EXP TOTAL + REV TOTAL)               1.545,000.00          SEE BACK OF FORM FOR REQUIRED LEVELS OF APPROVAL FOR BUDGET MODIFICATION              FINANCE DIRECTOR:

Page 5

Unaudited			4/8/20 6:08 PM	
FISCAL NOTE				
Amounts available for lapsing 2019			DIAID	40
	1			nor
	General Fund	pu	Social Services	Center
Cash			(1,124,276)	1,609,301
Current Assets			6,868,399	к
Current Liabilities		_	(6,659,868)	(67,790)
Carryovers/Encumbrances			(55,076)	(32,108)
Amt Available to Lapse			(970,821)	1,509,402
Incontend Concel Eurod 12/21/2018	¢ 18 718 617	17		
		=		
Unassigned General Fund 12/31/2019 before labsing	19,840,410	110		
Human Services Transfers to reallocate per budget appropriation				
guidelines			9/0,821	(9/0,821)
Available after lapsing surplus funds	\$ 19,840,410	<b>110</b>	\$	538,582
Lapsing transfers are approved in the Adopted Budget Resolution.				
Approval of transfers includes any related budget modifications required.				
General Fund Operating Expenditures 2019	19 69,111,083	083		
17% of General Fund Onerating Expenditures	es \$ 11.748.884	384		
		T		
Unassigned Fund Balance is		28.71%		
Amount over 17%	% \$ 8,091,526	526		

Page 6

#### KENOSHA COUNTY BALANCE SHEET GOVERNMENTAL FUNDS December 31, 2019

	General	Human Services	Debt Service	Nonmajor Governmental Funds	Total Governmental Funds
ASSETS		%	-		
Cash and investments	\$ 16,841,960	\$ (153,455)	\$ 513,621	\$ 7,184,802	\$ 24,386,928
Receivables					
Property taxes	33,860,378	14,937,087	16,912,339	2,919,054	68,628,858
Delinquent taxes	6,355,127	-	1	÷	6,355,127
Miscellaneous	254,646	1,444,565		3,225	1,702,436
Due from other governments	4,746,709	5,423,834	9	1,657,591	11,828,134
Due from other funds	3,886,227	150	2	5	3,886,227
Advance due from other funds	2,288,000				2,288,000
Prepaid items	499,042		5	7,106	506,148
Loans receivable		1.00	2	1,189,554	1,189,554
TOTAL ASSETS	\$ 68,732,090	\$ 21,652,031	\$ 17,425,960	\$ 12,961,332	\$ 120,771,414
LIABILITIES, DEFERRED INFLOWS OF RESOURCES AND FUND BALANCES Liabilities					
Accounts payable	\$ 1,376,009	\$ 6,430,164	\$ 400	\$ 636,267	\$ 8,442,840
Accrued compensation	4,984,702	φ 0,400,104	φ 400	φ 000,207	4,984,702
Special deposits	1,502	105,631	40,155	79,230	226,518
Due to other governments	1,763,903	100,001	40,100	10,200	1,763,903
Due to other funds	1,705,805		-	-	1,705,905
	40 005	101 007		240.002	488,435
Other unearned revenue	48,285	121,227	40.555	318,923	
Total Liabilities	8,190,719	6,659,868	40,555	1,034,420	15,925,562
Deferred Inflows of Resources				0.040.054	
Deferred property tax levy	33,860,378	14,937,087	16,912,339	2,919,054	68,628,858
Revolving loan fund outstanding loans				1,189,554	1,189,554
Total deferred inflows of resources	33,860,378	14,937,087	16,912,339	4,108,608	69,818,412
Fund Balances					
Nonspendable					
Prepaid items	499,042	(e)		7,106	506,148
Advance due from other funds	2,288,000	-		-	2,288,000
Delinquent taxes <i>Restricted</i>	3,384,271			5	3,384,271
Housing Authority revolving loan fund				28,534	28,534
Sheriff Federal Equitable Sharing funds	(19)		(H)	27,730	27,730
Aging	i i i i	55,076	5 <b>-</b>	2	55,076
Committed					
Federated Library System			24	42	42
Geographic Information Systems	-			14,965	14,965
Assigned					
Encumbrances	125,285	-	2	2,516,175	2,641,460
Subsequent year expenditures	543,985		-	6,143,473	6,687,458
Capital projects	040,000		12	1,277,067	1,277,067
Unassigned (deficit)	19,840,410	0	473,066	(2,196,789)	18,116,688
Total Fund Balances (deficit)	26,680,993	55,076	473,066	7,818,303	35,027,439
rotai Fund Dalances (ubilcit)	20,000,995		475,000	7,010,303	33,021,439
TOTAL LIABILITIES, DEFERRED INFLOWS					
OF RESOURCES AND FUND BALANCE	\$ 68,732,090	\$ 21,652,031	\$ 17,425,960	\$ 12,961,332	\$ 120,771,413

#### KENOSHA COUNTY STATEMENT OF REVENUES, EXPENDITURES AND CHANGES IN FUND BALANCES -GOVERNMENTAL FUNDS For the Year Ended December 31, 2019

Taxes       \$ 51,088,380       \$ 14,178,469       \$ 16,267,198       \$ 2,787,834       \$ 8         Licenses and permits       209,656       -       -       463,865         Intergovernmental revenues       11,675,485       50,567,144       359,201       12,665,579       7         Charges for services       2,870,529       18,016       -       2,061,642       -       -         Investment income       645,658       -       -       182,878       - <td< th=""><th>Total rernmental Funds</th><th></th><th>(</th><th>Nonmajor /ernmental Funds</th><th>Gove</th><th>t Service</th><th>Debt</th><th>Services</th><th>Hum</th><th>General</th><th>3</th><th></th></td<>	Total rernmental Funds		(	Nonmajor /ernmental Funds	Gove	t Service	Debt	Services	Hum	General	3	
Licenses and permits       209,656       -       463,665         Intergovernmental revenues       11,675,485       50,567,144       359,201       12,663,579       7         Charges for services       2,870,529       18,016       -       2,061,642       -         Fines, forfeits and penalties       1,037,362       -       -       -       -         Investment income       665,658       -       182,878       -       -       -         Miscellancous income       1,335,582       162,211       -       1,404,731       - </td <td>34.321.882</td> <td></td> <td>¢</td> <td>2 707 024</td> <td>¢</td> <td>067 109</td> <td>e 10 1</td> <td>170 460</td> <td>¢</td> <td>E4 000 200</td> <td>e</td> <td>REVENUES</td>	34.321.882		¢	2 707 024	¢	067 109	e 10 1	170 460	¢	E4 000 200	e	REVENUES
Intergovernmental revenues       11,675,485       50,567,144       359,201       12,663,579       7         Charges for services       2,870,529       18,016       -       2,061,842         Investment income       645,658       -       -       162,878         Miscellaneous income       1,335,582       162,211       -       -       -         Total Revenues       66,862,652       64,925,841       16,626,399       19,564,529       16         EXPENDITURES       Current       -       -       43,003       2         Health       -       17,104,364       -       8,423,238       2         Public safety       41,097,123       -       -       5,145,821       4         Social services       366,840       48,800,439       -       -       4         Public safety       395,570       -       9,82,79       Capital Outlay       -       -       13,962,816       1         Debt Service       -       -       14,255,000       -       1       -       1       -       14,255,000       -       1       -       -       13,962,816       1       -       -       13,962,816       1       -       -       -	673.521		φ		φ	0,207,190	φ 10,∡	,170,409	Φ		Φ	
Charges for services       2,870,529       18,016       -       2,061,642         Fines, forfeits and penalties       1,037,362       -       -       -       -         Investment fincome       645,656       -       -       1,22,878         Miscellaneous income       1,335,582       162,211       -       1,404,731         Total Revenues       668,862,652       64,925,841       16,626,399       19,564,523       16         Current       General government       24,421,490       -       -       43,003       2         Public safety       41,097,123       -       -       5,145,821       4         Social services       386,840       48,800,439       -       -       48,223,238       2         Public safety       31,097,123       -       -       5,145,821       4       4       -       13,962,816       1         Conservation and development       25,570       -       -       13,962,816       1       1         Debt Service       -       -       14,255,000       -       1       1         Debt Service       -       -       14,255,000       -       1       1         Conservation and development	75,265,410					250 201		567 144				
Fines, forfeits and penalties       1,037,362       -	4,950,187					559,201						•
Investment income         645,658         -         -         182,878           Miscellaneous income         1,335,582         162,211         -         1,404,731           Total Revenues         68,862,652         64,925,841         16,626,399         19,564,529         16           EXPENDITURES         -         -         43,003         2         -         -         43,003         2           Public safety         41,097,123         -         -         5,145,821         4           Social services         366,840         48,800,439         -         -         4,216,831           Conservation and recreation         2,250,060         -         -         2,166,431         -         13,962,816         1           Debt Service         -         -         14,255,000         -         -         13,962,816         1           Interest, fiscal charges and         -         -         14,255,000         -         1         -         1           debt issuance costs         -         -         3,059,908         305,192         -         -         1           Total Expenditures         69,111,083         65,904,803         17,314,908         30,144,780         18				2,001,042				10,010		, ,		•
Miscellaneous income Total Revenues       1,335,582       162,211       -       1,404,731         Total Revenues       68,862,652       64,925,841       16,626,399       19,564,529       16         EXPENDITURES       General government       24,421,490       -       -       43,003       2         Health       -       17,104,364       -       8,423,238       2         Public safety       41,097,123       -       -       5,145,821       44         Social services       386,840       48,800,439       -       -       4,421,490         Conservation and recreation       2,250,060       -       -       2,166,431       -         Conservation and development       955,570       -       98,279       -       -       13,962,816       1         Debt Service       -       -       14,255,000       -       1       -       1,962,816       1         Debt Service       -       -       3,059,908       305,192       -       1       -       1         Interest, fiscal charges and debt issuance costs       -       -       3,059,908       30,144,780       16         Excess (deficiency) of revenues over expenditures       (248,431)       (978,963)	1,037,362 828,535			100 070								
Total Revenues         68,862,852         64,925,841         16,826,399         19,564,529         16           EXPENDITURES         Current         -         43,003         2         -         43,003         2           Health         17,104,364         -         -         43,003         2           Health         17,104,364         -         -         43,003         2           Public safety         41,097,123         -         -         5,145,821         4           Social services         386,840         48,800,439         -         -         4           Conservation and development         955,570         -         98,279         -         13,962,816         1           Debt Service         -         -         14,255,000         -         1         -         13,962,816         1           Debt Service         -         -         3,059,908         305,192         -         1         -         1         -         1         -         1         -         1         -         -         -         -         1         -         -         -         -         -         -         -         -         -         -         -	2,902,524							400.044		,		
EXPENDITURES           Current         24,421,490         -         -         43,003         2           Health         -         17,104,364         -         8,423,238         2           Public safety         41,097,123         -         -         5,145,821         4           Social services         366,840         48,800,439         -         -         4           Conservation and development         2,250,060         -         -         2,166,431         -           Conservation and development         955,570         -         98,279         -         -         13,962,816         1           Debt Service         -         -         14,255,000         -         1         -         1           Principal retirement         -         -         14,255,000         -         1           Interest, fiscal charges and         -         -         3,059,908         305,192         -           Total Expenditures         69,111,083         65,904,803         17,314,908         30,144,780         18           Excess (deficiency) of revenues         -         -         1,302,581         109,170         1           Transfers in         849,476         970		4	-		-		- 40.0					
Current       24,421,490       -       -       43,003       2         Health       -       17,104,364       -       8,423,238       2         Public safety       41,097,123       -       -       5,145,821       4         Social services       386,840       48,800,439       -       -       4         Conservation and recreation       2,250,060       -       -       2,166,431         Conservation and development       955,570       -       -       98,279         Capital Outlay       -       -       13,962,816       1         Debt Service       -       -       14,255,000       -       1         Principal retirement       -       -       14,255,000       -       1         Interest, fiscal charges and       -       -       14,255,000       -       1         debt issuance costs       -       -       3,059,908       305,192       -       16         Excess (deficiency) of revenues       -       -       1,302,581       109,170       18         General obligation debt issued       \$       \$       \$       -       \$       25,500,000       \$       2         OTHER FINANCING SOURCES	69,979,421		_	19,564,529		5,626,399	16,6	,925,841		68,862,652	_	lotal Revenues
General government       24,421,490       -       -       43,003       2         Health       -       17,104,364       -       8,423,238       2         Public safety       41,097,123       -       -       5,145,821       4         Social services       386,840       48,800,439       -       -       4         Education and recreation       2,250,060       -       -       2,166,431         Conservation and development       955,570       -       -       98,279         Capital Outlay       -       -       13,962,816       1         Debt Service       -       -       14,255,000       -       1         Principal retirement       -       -       14,255,000       -       1         Interest, fiscal charges and       debt issuance costs       -       -       3,059,908       305,192       -         Total Expenditures       69,111,083       65,904,803       17,314,908       30,144,780       16         Excess (deficiency) of revenues       -       -       1,302,581       109,170       16         General obligation debt issued       \$       -       \$       \$       25,500,000       \$       2       2												EXPENDITURES
Health       -       17,104,364       -       8,423,238       2         Public safety       41,097,123       -       -       5,145,821       4         Social services       386,840       48,800,439       -       -       -       4         Conservation and development       2,250,060       -       -       2,166,431       -       -       98,279         Capital Outlay       -       -       -       13,962,816       1       1         Debt Service       -       -       14,255,000       -       1       1         Principal retirement       -       -       -       3,059,908       305,192       -       1         Total Expenditures       69,111,083       65,904,803       17,314,908       30,144,780       18         Excess (deficiency) of revenues over expenditures       (248,431)       (978,963)       (688,508)       (10,580,251)       (1         OTHER FINANCING SOURCES (USES)       -       \$       -       -       1,302,581       109,170       1         Transfers in       849,476       970,821       -       \$       25,500,000       \$       2         Transfers out       434,476       970,821       -												Current
Public safety       41,097,123       -       -       5,145,821       4         Social services       386,840       48,800,439       -       -       4         Education and recreation       2,250,060       -       -       2,166,431       -       4         Conservation and development       955,570       -       -       98,279       -       98,279         Capital Outlay       -       -       13,962,816       1       -       13,962,816       1         Debt Service       -       -       14,255,000       -       1       -       1       -       1       -       1       -       1       -       1       -       1       -       -       1       -       -       1       -       -       1       -       -       1       -       -       1       -       -       1       -       -       1       -       -       1       -       1       -       -       1       -       -       1       -       -       1       -       1       -       -       1       -       -       1       -       -       -       1       -       -       -	24,464,493	1		43,003		18				24,421,490		General government
Social services       386,840       48,800,439       -       -       4         Education and recreation       2,250,060       -       -       2,166,431         Conservation and development       955,570       -       -       98,279         Capital Outlay       -       -       13,962,816       1         Debt Service       -       -       14,255,000       -       1         Principal retirement       -       -       -       14,255,000       -       1         Interest, fiscal charges and       -       -       -       3,059,908       305,192       -       -       1         Total Expenditures       69,111,083       65,904,803       17,314,908       30,144,780       18         Excess (deficiency) of revenues       -       -       3,059,908       30(10,580,251)       (1         OTHER FINANCING SOURCES (USES)       General obligation debt issued       \$       -       1,302,581       109,170         Transfers in       849,476       970,821       -       673,628       -       -       -       1,302,581       10,845,628       1         Transfers out       (415,000)       -       -       -       -       673,628	25,527,603	:		8,423,238		12 C		,104,364		<u>_</u>		Health
Education and recreation       2,250,060       -       -       2,166,431         Conservation and development       955,570       -       98,279         Capital Outlay       -       -       13,962,816       1         Debt Service       -       -       14,255,000       -       1         Principal retirement       -       -       14,255,000       -       1         Interest, fiscal charges and       -       -       3,059,908       305,192       -         Total Expenditures       69,111,083       65,904,803       17,314,908       30,144,780       18         Excess (deficiency) of revenues       -       -       1,302,581       109,170       16         OTHER FINANCING SOURCES (USES)       -       \$       -       \$       25,500,000       \$       2         General obligation debt issued       \$       -       \$       -       \$       25,500,000       \$       2         Transfers in       849,476       970,821       -       \$       25,500,000       \$       2         Transfers out       -       -       1,302,581       109,170       109,170       109,170         Total Other Financing Sources (Uses)       -	46,242,945	6		5,145,821						41,097,123		Public safety
Conservation and development       955,570       -       -       98,279         Capital Outlay       -       -       13,962,816       1         Debt Service       -       -       14,255,000       -       1         Principal retirement       -       -       14,255,000       -       1         Interest, fiscal charges and       -       -       14,255,000       -       1         debt issuance costs       -       -       3,059,908       305,192       -       1         Total Expenditures       69,111,083       65,904,803       17,314,908       30,144,780       18         Excess (deficiency) of revenues       -       -       1,302,581       (10,580,251)       (1         OTHER FINANCING SOURCES (USES)       -       \$       -       \$       25,500,000       \$       2         General obligation debt issued       \$       -       \$       -       \$       25,500,000       \$       2         Transfers in       849,476       970,821       -       673,628       1       109,170       1         Transfers out       -       -       -       -       1,302,581       10,845,628       1         Net cha	49,187,279	4		×		•		,800,439		386,840		Social services
Capital Outlay       -       -       13,962,816       1         Debt Service       Principal retirement       -       -       14,255,000       -       1         Interest, fiscal charges and debt issuance costs       -       -       3,059,908       305,192       1         Total Expenditures       69,111,083       65,904,803       17,314,908       30,144,780       18         Excess (deficiency) of revenues over expenditures       (248,431)       (978,963)       (688,508)       (10,580,251)       (1         OTHER FINANCING SOURCES (USES)       General obligation debt issued       \$       -       \$       25,500,000       \$       2         Premium on issuance of debt       -       -       1,302,581       109,170       (1       7         Transfers in       849,476       970,821       -       673,628       1       10,170       (1         Transfers out       (415,000)       -       -       (10,845,628       1       1         Net change in fund balance       186,045       (8,142)       614,073       265,377       FUND BALANCES	4,416,491			2,166,431		-		2		2,250,060		Education and recreation
Debt Service       -       -       14,255,000       -       1         Interest, fiscal charges and       -       -       3,059,908       305,192       -       1         Interest, fiscal charges and       -       -       -       3,059,908       305,192       -       1         Total Expenditures       69,111,083       65,904,803       17,314,908       30,144,780       18         Excess (deficiency) of revenues       -       -       -       3,059,903       (688,508)       (10,580,251)       (1         OTHER FINANCING SOURCES (USES)       -       \$       -       \$       \$       25,500,000       \$       2         General obligation debt issued       \$       -       \$       -       \$       25,500,000       \$       2         Premium on issuance of debt       -       -       1,302,581       109,170       1       109,170       1         Transfers in       849,476       970,821       -       673,628       1       1,302,581       10,845,628       1         Transfers out       -       -       -       -       -       1,302,581       10,845,628       1         Net change in fund balance       186,045       (8,142	1,053,849			98,279		5		3		955,570		Conservation and development
Principal retirement       -       -       14,255,000       -       1         Interest, fiscal charges and       debt issuance costs       -       -       3,059,908       305,192       -         Total Expenditures       69,111,083       65,904,803       17,314,908       30,144,780       18         Excess (deficiency) of revenues       0ver expenditures       (248,431)       (978,963)       (688,508)       (10,580,251)       (1         OTHER FINANCING SOURCES (USES)       General obligation debt issued       \$       -       \$       \$       25,500,000       \$       2         General obligation debt issued       \$       -       \$       \$       \$       \$       25,500,000       \$       2         Transfers in       849,476       970,821       -       \$       673,628       109,170         Transfers out       (415,000)       -       -       (15,437,170)       (1         Total Other Financing Sources (Uses)       434,476       970,821       1,302,581       10,845,628       1         Net change in fund balance       186,045       (8,142)       614,073       265,377       FUND BALANCES	13,962,816			13,962,816		#3		5		-		Capital Outlay
Interest, fiscal charges and debt issuance costs       -       -       3,059,908       305,192         Total Expenditures       69,111,083       65,904,803       17,314,908       30,144,780       18         Excess (deficiency) of revenues over expenditures       (248,431)       (978,963)       (688,508)       (10,580,251)       (1         OTHER FINANCING SOURCES (USES)       (248,431)       (978,963)       (688,508)       (10,580,251)       (1         General obligation debt issued       \$       -       \$       -       \$       25,500,000       \$       2         Premium on issuance of debt       -       -       1,302,581       109,170       109,170         Transfers in       849,476       970,821       -       673,628       -       673,628       1         Total Other Financing Sources (Uses)       434,476       970,821       1,302,581       10,845,628       1         Net change in fund balance       186,045       (8,142)       614,073       265,377       FUND BALANCES												Debt Service
debt issuance costs       -       -       3,059,908       305,192         Total Expenditures       69,111,083       65,904,803       17,314,908       30,144,780       18         Excess (deficiency) of revenues over expenditures       (248,431)       (978,963)       (688,508)       (10,580,251)       (1         OTHER FINANCING SOURCES (USES)       (248,431)       (978,963)       (688,508)       (10,580,251)       (1         General obligation debt issued       \$       -       \$       -       \$       25,500,000       \$       2         Premium on issuance of debt       -       -       1,302,581       109,170       109,170       109,170       109,170       109,170       109,170       109,170       109,170       10,437,628       109,170       10,437,628       109,170       10,437,628       109,170       10,437,628       109,170       10,437,628       109,170       10,437,628       109,170       10,437,628       10,437,628       10,437,628       10,437,170)       11,10,25,628       11,10,25,628       11,10,845,628       11,10,845,628       11,10,845,628       11,10,845,628       11,10,845,628       11,10,845,628       11,10,845,628       11,10,845,628       11,10,845,628       11,10,845,628       11,10,845,628       11,10,845,628       11,10,845,628<	14,255,000			-		1,255,000	14,2	(H		э.		Principal retirement
debt issuance costs       -       -       3,059,908       305,192         Total Expenditures       69,111,083       65,904,803       17,314,908       30,144,780       18         Excess (deficiency) of revenues over expenditures       (248,431)       (978,963)       (688,508)       (10,580,251)       (1         OTHER FINANCING SOURCES (USES)       (248,431)       (978,963)       (688,508)       (10,580,251)       (1         General obligation debt issued       \$       -       \$       -       \$       25,500,000       \$       2         Premium on issuance of debt       -       -       1,302,581       109,170       109,170       109,170       109,170       109,170       109,170       109,170       109,170       10,437,628       109,170       10,437,628       109,170       10,437,628       109,170       10,437,628       109,170       10,437,628       109,170       10,437,628       109,170       10,437,628       10,437,628       10,437,628       10,437,170)       11,10,25,628       11,10,25,628       11,10,845,628       11,10,845,628       11,10,845,628       11,10,845,628       11,10,845,628       11,10,845,628       11,10,845,628       11,10,845,628       11,10,845,628       11,10,845,628       11,10,845,628       11,10,845,628       11,10,845,628<												Interest, fiscal charges and
Excess (deficiency) of revenues over expenditures       (248,431)       (978,963)       (688,508)       (10,580,251)       (1         OTHER FINANCING SOURCES (USES)       General obligation debt issued       \$ - \$ - \$ 25,500,000       \$ 2         Premium on issuance of debt       - 1,302,581       109,170         Transfers in       849,476       970,821       - 673,628         Transfers out       (415,000)       - (15,437,170)       (1         Total Other Financing Sources (Uses)       434,476       970,821       1,302,581       10,845,628       1         Net change in fund balance       186,045       (8,142)       614,073       265,377       FUND BALANCES	3,365,100			305,192		3,059,908	3,0	27		-		
over expenditures         (248,431)         (978,963)         (688,508)         (10,580,251)         (1           OTHER FINANCING SOURCES (USES)         General obligation debt issued         \$	32,475,574	1	_	30,144,780	-	7,314,908	17,3	5,904,803		69,111,083		Total Expenditures
over expenditures         (248,431)         (978,963)         (688,508)         (10,580,251)         (1           OTHER FINANCING SOURCES (USES)         General obligation debt issued         \$												
OTHER FINANCING SOURCES (USES)           General obligation debt issued         \$ - \$ - \$ 25,500,000         \$ 2           Premium on issuance of debt         - 1,302,581         109,170           Transfers in         849,476         970,821         - 673,628           Transfers out         (15,437,170)         (1           Total Other Financing Sources (Uses)         434,476         970,821         1,302,581         10,845,628         1           Net change in fund balance         186,045         (8,142)         614,073         265,377         FUND BALANCES	400 450	,		(40 500 054)		(000 500)		(070.000)		1010 1011		
General obligation debt issued       \$ - \$ - \$ 25,500,000       \$ 2         Premium on issuance of debt       -       -       1,302,581       109,170         Transfers in       849,476       970,821       -       673,628         Transfers out       (415,000)       -       -       (15,437,170)       (1         Net change in fund balance       186,045       (8,142)       614,073       265,377	12,496,153)	_(	-	(10,560,251)		(688,508)	(6	(978,963)	_	(248,431)	_	over expenditures
Premium on issuance of debt       -       -       1,302,581       109,170         Transfers in       849,476       970,821       -       673,628         Transfers out       (415,000)       -       -       (15,437,170)       (1         Total Other Financing Sources (Uses)       434,476       970,821       1,302,581       10,845,628       1         Net change in fund balance       186,045       (8,142)       614,073       265,377         FUND BALANCES       -       -       -       -       -       -												OTHER FINANCING SOURCES (USES)
Transfers in Transfers out Total Other Financing Sources (Uses)         849,476 (415,000)         970,821         -         673,628 (15,437,170)         (1           Net change in fund balance         186,045         (8,142)         614,073         265,377           FUND BALANCES         5         5         5         5         5	25,500,000	; ;	\$	25,500,000	\$		\$	227	\$	2	\$	General obligation debt issued
Transfers out Total Other Financing Sources (Uses)         (415,000) 434,476         -         (15,437,170) 1,302,581         (1           Net change in fund balance         186,045         (8,142)         614,073         265,377           FUND BALANCES         Image: Comparison of the second	1,411,751			109,170		1,302,581	1,3					Premium on issuance of debt
Total Other Financing Sources (Uses)         434,476         970,821         1,302,581         10,845,628         1           Net change in fund balance         186,045         (8,142)         614,073         265,377           FUND BALANCES         1 <t< td=""><td>2,493,925</td><td></td><td></td><td>673,628</td><td></td><td>÷</td><td></td><td>970,821</td><td></td><td>849,476</td><td></td><td>Transfers in</td></t<>	2,493,925			673,628		÷		970,821		849,476		Transfers in
Net change in fund balance         186,045         (8,142)         614,073         265,377           FUND BALANCES         Image: Contract of the second	15,852,170)	(		(15,437,170)		-				(415,000)		Transfers out
FUND BALANCES	13,553,506		_	10,845,628		1,302,581	1,3	970,821		434,476		Total Other Financing Sources (Uses)
(33) (93) (m20) (m	1,057,353			265,377		614,073	6	(8,142)		186,045		Net change in fund balance
(33) (20) (20) (20)												
	33,970,085		-	7,552,925		(141,006)	(	63,218		26,494,948		Beginning of year
FUND BALANCES - END OF YEAR (deficit) \$ 26,680,993 \$ 55,076 \$ 473,067 \$ 7,818,302 \$ 3	35,027,438	5	\$	7,818,302	\$	473,067	\$ 4	55,076	\$	26,680,993	\$	FUND BALANCES - END OF YEAR (deficit)

## KENOSHA COUNTY STATEMENT OF REVENUES, EXPENDITURES, AND CHANGES IN FUND BALANCES - BUDGET AND ACTUAL - GENERAL FUND For the Year Ended December 31, 2019

	Budgeted Amounts	Amounts	-	3	÷
	Original	Final	Arrounts		variance with Final Budget
Revenues Taxes	\$ 51,073,761	\$ 50,712,912	\$ 51,088,380	Ф	375,468
Licenses and permits	168,000	168,000	209,656 11 676 405		41,656 1 134 860
Intergovernmental revenues Charnes for services	3.004.482	3.035.455	2.870.529		(164.926)
Fines. forfeits and benalties	1,165,131	1,169,566	1,037,362		(132,204)
Investment income	617,000	617,000	645,658		28,658
Miscellaneous income	433,674	695,727	1,335,582		639,854
Continuing appropriations	325,000	914,177 67 853 753	68 867 657		(914,177) 1 000 1 98
	114,000,01	notiono! 10	200,200,000		001 0001
Expenditures					
Current	000 000 110	111 001			11111
General government	23,939,450	24,244,50 24,505,505	24,421,490		24,4 14 6 207
Public safety	45,196,679	41,103,430	621,180,114 010 200		0,00/
Social services	407,951	4 14,001	200,040		13 703
Education/recreation	Z/R'CHC'Z	2,203,003			10,130
Conservation and development	1,002,379	1,034,956	0/c'cc6		19,300
Capital Outlay					
Total Expenditures	73,092,411	69,262,194	69,111,083		151,111
Excess (deficiency) of revenues over expenditures	£	(1,408,741)	(248,431)		1,160,309
Other Financing Sources (Uses)					
General obligation debt issued			010		a.
Transfers in	at 3	649,470	049,470		p :
Transfers out	900	(415,000)	(415,000)		•
Total Other Financing Sources (Uses)	×	434,476	434,476		
Net change in fund balance		(974,265)	186,045		1,160,309
Fund balance - beginning	26,494,948	26,494,948	26,494,948		*
Fund balance - ending	\$ 26,494,948	\$ 25,520,683	\$ 26,680,993	ы	1,160,309

## KENOSHA COUNTY STATEMENT OF REVENUES, EXPENDITURES, AND CHANGES IN FUND BALANCES - BUDGET AND ACTUAL - HUMAN SERVICES FUNE For the Year Ended December 31, 2019

	Budget	Budgeted Amounts			
	Original	Final	Actual Amounts	Variance with Final Budget	ĩ
Kevenues Taxes Intergovernmental revenues Charges for services Miscellaneous income Continuing appropriations Total Revenues	<pre>\$ 14,178,469 51,982,380 17,600 3,059 66,181,508</pre>	\$ 14,178,469           52,937,289           17,600           17,600           63,217           63,217	\$ 14,178,469 50,567,144 18,016 162,211 64,925,841	\$ (2,370,145) 416 2,417 (63,217) (2,430,528)	
<b>Expenditures</b> Current Health Social services Total Expenditures	15,939,914 50,241,594 66,181,508	17,109,652 50,106,717 67,216,369	17,104,364 48,800,439 65,904,803	5,288 1,306,278 1,311,566	اماھ ھ
Excess (deficiency) of revenues over expenditures		140,000	(978,963)	(1,118,963)	3
<b>Other Financing Sources (Uses)</b> Transfers in Transfers out Total Other Financing Sources (Uses)		970,821	970,821 - 970,821		a a þa
Net change in fund balance Fund balance - beginning	- 63,218	- 1,110,821 <u>63,218</u>	(8,142) 63,218	(1,118,963)	(c)
Fund balance - ending	\$ 63,218	\$ 1,174,039	\$ 55,076	\$ (1,118,963)	()

Page 10

#### KENOSHA COUNTY STATEMENT OF NET POSITION PROPRIETARY FUNDS December 31, 2019

	December	31, 2019			
			1. 1. 1. 1. 1. 1. 1. 1. 1. 1. 1. 1. 1. 1		Governmental
		Business-typ			Activities
			Non-major		Internal
	Brookside	L R - harrison	Fund	Tatala	Service
	Care Center	Highway	Golf Course	Totals	Service
ASSETS					
Current assets					
Cash and cash equivalents	\$ (2,885,843)	\$ 5,419,309	\$ (136,209)	\$ 2,397,257	\$ 6,264,850
Accounts receivable	2,332,074	2	1,970	2,334,044	334,920
Property taxes receivable	*	1,786,851	5	1,786,851	239,105
Due from other governments	9	784,542		784,542	-
Due from other funds	5	9	-	281	94C
Inventories	3	633,828	49,387	683,215	
Prepaid items	94,135		3	94,135	<u></u>
Total current assets	(459,634)	8,624,530	(84,852)	8,080,044	6,838,875
Noncurrent assets					
Restricted cash and investments			2	÷.	1,021,859
Deposit in WMMIC		1.0			1,157,860
Net pension asset	1,564,506	843,207	181,240	2,588,953	
Capital assets					
Land and construction in progress	203	271,900	429,950	702,054	682,623
Buildings and improvements	22,938,336	9,408,619	9,554,568	41,901,523	7,449,652
Machinery and equipment	9,502,165	15,277,635	3,689,270	28,469,070	638,654
Accumulated depreciation/amortization	(8,983,681)	(18,434,721)	(7,802,174)	(35,220,577)	(7,840,018)
Total capital assets	23,457,024	6,523,433	5,871,614	35,852,071	930,910
	- Income and the second				
Total noncurrent assets	25,021,530	7,366,640	6,052,854	38,441,024	3,110,630
Total Assets	24,561,896	15,991,170	5,968,002	46,521,068	9,949,505
10101/100010					
DEFERRED OUTFLOWS OF RESOURCES					
Deferred outflows related to pension	2,828,871	1,536,940	331,874	4,697,685	
Deferred outflows related to OPEB	79,983	56,625	10,317	146,925	-
Total Deferred Outflows of Resources	2,908,854	1,593,565	342,191	4,844,610	-
		.,			
LIABILITIES					
Current liabilities					
Accounts payable	473,018	1,316,233	33,638	1,822,889	560,818
Claims payable			220	Ξ.	6,147,305
Due to other funds	3,886,227		270	3,886,227	(#
Special deposits	19,330		37	19,330	
Other current liabilities	212,933	540 S		212,933	15,609
Current portion of long-term debt payable	79,983	56,625	10,317	146,925	1943
Current portion of unamortized premium on debt	39,999			39,999	
Unearned revenue	359	2,709	9,821	12,889	-
Total current liabilities	4,711,850	1,375,567	53,776	6,141,192	6,723,732
Noncurrent liabilities	4,711,000	1,010,001			
	2,288,000		12	2,288,000	25
Advance due to other funds	639,978	183		639,978	
Unamortized premium on bonds		1,369,274	171,243	23,611,638	
Long-term obligations	22,071,121	1,309,274	171,245	20,011,000	
Unamortized (discount) premium on debt	24.000.000	1 260 274	171,243	26,539,616	
Total noncurrent liabilities	24,999,099	1,369,274	171,245	20,009,010	
	00 740 040	0 744 040	225,019	32,680,808	6,723,732
Total Liabilities	29,710,948	2,744,840	225,019	52,000,000	0,120,102
DEFERRED INFLOWS OF RESOURCES	2 007 250	1 662 064	357,655	5,108,978	
Deferred inflows related to pension	3,087,359	1,663,964			8
Deferred inflows related to OPEB	25,785	20,133	3,392	49,310	239,105
Deferred property tax levy		1,786,851		1,786,851	
Total Deferred Inflows of Resources	3,113,144	3,470,948	361,047	6,945,139	239,105
NET POSITION		0.000.07		45 440 000	000.040
Net investment in capital assets	6,008,912	3,988,311	5,445,403	15,442,626	930,910
Restricted for non-expendable fund use	1,582,329	843,204	_	2,425,533	-
Unrestricted (deficit)	(12,944,584)	6,537,431	278,724	(6,128,429)	2,055,758
	2 12/02/07/07			A 44 700 700	C 0.000 000
Total Net Position	\$ (5,353,343)	\$ 11,368,946	\$ 5,724,127	\$ 11,739,730	\$ 2,986,668
	ST				

## STATEMENT OF REVENUES, EXPENSES AND CHANGES IN FUND NET POSITION For the Year Ended December 31, 2019 **PROPRIETARY FUNDS KENOSHA COUNTY**

Governmental

Activities

Business-type Activities

ATING REVENUES	larges for services
OPERATIN	Charges

Total Operating Revenues

# **OPERATING EXPENSES**

Total Operating Expenses Depreciation and amortization Operations and maintenance

Operating Income (Loss)

# NON-OPERATING REVENUES (EXPENSES)

IN-UPERALING REVENUES (EAFENSES)
General property taxes
Intergovernmental grants
Investment income
Miscellaneous income
Amortization of debt premium
Interest and fiscal charges
Total Non-Operating Revenues (Expenses)

Income (Loss) Before Transfers

### TRANSFERS

Transfers out Total Transfers Transfers in

Change in net position

Net position - January 1

Net position - December 31

Internal Service	\$ 27,831,786 27,831,786	27,692,859 90,843 27,783,703	48,083	227,105 44,789 79,435 66,029	417,358	465,440	45,000 (970,821) (925,821)	(460,381)	3,447,047	\$ 2,986,666
Totals	\$ 26,267,024 26,267,024	45,899,970 2,296,729 48,196,699	(21,929,676)	1,618,567 12,593,101 1,241 16,220 39,999 (638,800)	13,630,928	(8,298,748)	14,455,291 (171,225) 14,284,066	5,985,318	5,754,413	\$ 11,739,731
Non-major Fund Golf Course	\$ 2,824,332 2,824,332	2,487,527 597,648 3,085,176	(260,844)			(260,844)	202,000 (16,000) 186,000	(74,844)	5,798,971	\$ 5,724,127
Highway	\$ 4,588,522 4,588,522	23,511,665 696,139 24,207,804	(19,619,282)	1,840,478 11,019,201	12,859,679	(6,759,603)	13,954,291 (155,225) 13,799,066	7,039,464	4,329,483	\$ 11,368,947
Brookside Care Center	\$ 18,854,170 18,854,170	19,900,778 1,002,942 20,903,720	(2,049,550)	(221,911) 1,573,900 1,241 16,820 39,999	771,249	(1,278,301)	299,000	(979,301)	(4,374,041)	\$ (5,353,342)

#### KENOSHA COUNTY STATEMENT OF ASSETS & LIABILITIES FIDUCIARY FUNDS - AGENCY FUNDS December 31, 2019

ASSETS Cash and temporary cash investments Miscellaneous receivables	\$ 5,255,114 289,756
Total Assets	\$ 5,544,869
LIABILITIES Other accrued liabilities	\$ 5,544,869
Total Liabilities	\$ 5,544,869

#### KENOSHA COUNTY COMBINING BALANCE SHEET NONMAJOR GOVERNMENTAL FUNDS - SPECIAL REVENUE FUNDS December 31, 2019

		Decem	ber 31, 2019			
	Housing Authority	Health Department	Federated Library System	Geographic Information Systems	Sheriff Federal Equitable Sharing	Total Nonmajor Special Revenue Funds
ASSETS					<b>*</b> ••• •••	m (444.550)
Cash and investments	\$ 28,534	\$ (843,384)	\$ 318,965	\$ 22,334	\$ 29,000	\$ (444,550)
Receivables		4 004 477	4 00 4 077			2 040 054
Property taxes		1,234,177	1,684,877	-		2,919,054
Miscellaneous		1 296 090	<u>त.</u> वर	1990 - 1990 - 1990 - 1990 - 1990 - 1990 - 1990 - 1990 - 1990 - 1990 - 1990 - 1990 - 1990 - 1990 - 1990 - 1990 -		1,286,080
Due from other governments	27) 	1,286,080			-	1,200,000
Due from other funds	-	7,106	-			7,106
Prepaid items	1 100 554	7,100			-	1,189,554
Loans receivable TOTAL ASSETS	1,189,554	\$1,683,979	\$ 2,003,842	\$ 22,334	\$ 29,000	\$ 4,957,244
IUTAL ASSETS	φ 1,210,000	\$1,005,979	\$ 2,003,042	\$ 22,004	\$ 23,000	φ 4,007,244
LIABILITIES, DEFERRED INFLOWS OF RESOURCES AND FUND BALANCES						
Liabilities						
Accounts payable	\$ -	\$ 161,116	\$-	\$	\$ 1,271	\$ 162,387
Special deposits	-	79,230				79,230
Due to other funds		ш. Ш.	-	200	5 <b>2</b> ))	
Other unearned revenue	(H)	=	318,923	0 <b>2</b> 2		318,923
Total Liabilities		240,346	318,923		1,271	560,540
Deferred Inflows of Resources		4 004 477	4 004 077			2,919,054
Deferred property tax revenue	4 400 554	1,234,177	1,684,877	1.0	18. 	1,189,554
Revolving loan fund outstanding loans Total Deferred Inflows of Resources	1,189,554	1,234,177	1,684,877			4,108,608
Total Deferred Inflows of Resources	1,169,554	1,234,177	1,004,077	-		4,100,000
Fund Balances						
Nonspendable						
Prepaid items	( <b>m</b> )	7,106	:=		( <b>#</b> .)	7,106
Restricted						
Housing Authority revolving loan fund	28,534	-	ie (* 1		1943) 1945	28,534
Sheriff Federal Equitable Sharing funds		ž		5.75	27,730	27,730
Committed						
Federated Library System	543	-	42	2 <b>a</b> e	1997. 1997.	42
Geographic Information Systems		π	27	14,965	1.00	14,965
Assigned						
Subsequent year expenditures		-	19 <del>1</del>	7,369	-	7,369
Encumbrances	( <del>)</del> )	×	11 1 <del>1</del>			÷.
Unassigned (deficit)		202,350			(0)	202,350
Total Fund Balances	28,534	209,456	42	22,334	27,730	288,096
TOTAL LIABILITIES, DEFERRED INFLOWS						A (0770)
OF RESOURCES AND FUND BALANCE	\$ 1,218,088	\$1,683,979	\$ 2,003,842	\$ 22,334	\$ 29,000	\$ 4,957,244
	-			SIL		

## NONMAJOR GOVERNMENTAL FUNDS - CAPITAL PROJECTS FUNDS **COMBINING BALANCE SHEET KENOSHA COUNTY** December 31, 2019

Int         Building         Freduction         Access Point           Building         Technology         \$ (390,524)           \$ \$ (2,319,594)         \$ 217,080         \$ (390,524)           \$ \$ (2,319,594)         \$ 217,080         \$ (390,524)           \$ \$ \$ (2,319,594)         \$ 217,080         \$ (390,524)           \$ \$ \$ \$ \$ \$ \$ \$ \$ \$ \$ \$ \$ \$ \$ \$ \$ \$ \$			Public	Energy	Public Safety	Other	2	Total Nonmajor
ble       \$ 1,484,489       \$ (2,319,594)       \$ 217,080         ble       3,225       -       -         ments       3,225       -       -         set       3,225       -       -         ments       -       -       -       -         set       -       -       -       -       -         set       -       -       -       -       -       -         set       -       -       -       -       -       -       -         set       -       <		Development	Safety Building	Technology	Access Point Project	Capital Projects	Cap	Capital Projects Funds
ble 3,225	ASSETS Cash and investments	\$ 1 484 489	\$ (2 319 594)	\$ 217 080	\$ (390.524)	\$ 8.637.900	¢.	7 629 352
3,225       -       -       371,511         governments       -       -       371,511         funds       -       -       -       371,511         funds       -       -       -       -       -         ASETS       -       -       -       -       -       -         ASETS       -<	Property taxes receivable						•	
governments       -       -       371,511         funds       -       -       371,511         funds       -       -       -       -       -         SSETS       -       -       -       -       -       -       -       -         funds       -       <	Miscellaneous receivable	3.225	ж	×				3,225
funds       - <td>Due from other governments</td> <td></td> <td>,</td> <td>'</td> <td>371,511</td> <td></td> <td></td> <td>371,511</td>	Due from other governments		,	'	371,511			371,511
SSETS       \$ 1,487,714       \$ (2,319,594)       \$ 217,080       \$ (19,013)         DEFERRED INFLOWS OF AND FUND BALANCES       \$ 1,487,714       \$ (2,319,594)       \$ 217,080       \$ (19,013)         able       \$ 5       \$ 5       \$ 5       \$ 5       \$ 5       \$ (19,013)         able       \$ 5       \$ 5       \$ 5       \$ 5       \$ (19,013)         able       \$ 5       \$ 5       \$ 5       \$ 5       \$ (19,013)         able       \$ 5       \$ 5       \$ 5       \$ 5       \$ 5       \$ 5         able       \$ 5	Due from other funds	2002	30		a l			
DEFERED INFLOWS OF AND FUND BALANCES         Able         bilities         bilities         as of Resources         erty tax revenue         ferred inflows of resources	TOTAL ASSETS		\$(2,319,594)	1 11		\$ 8,637,900	ω	8,004,088
able       \$       -       \$       60,532       \$       -       \$       -	LIABILITIES, DEFERRED INFLOWS OF RESOURCES AND FUND BALANCES							
able       \$       *       \$       60,532       \$       *       \$         unds       -	Liabilities							
unds bilities <b>vs of Resources</b> erty tax revenue ferred inflows of resources	Accounts payable	ы Ф		с Э	• ج	\$ 413,348	Υ	473,880
bilities	Due to other funds	0.00	8.8.9	1	1			37
Deferred Inflows of Resources         Deferred property tax revenue         Total deferred inflows of resources         Fund Balance	Total Liabilities		60,532	*		413,348		473,880
Total deferred inflows of resources	Deferred Inflows of Resources Deferred property tax revenue	3	1		2	3		
Fund Balance	Total deferred inflows of resources	(110)	2002					×
Assigned	Fund Balance Assigned							

(2,399,139) 8,004,088 2,516,175 6,136,104 7,530,208 1,277,067 θ 2,516,175 \$ 8,637,900 4,583,590 1,124,787 8,224,552 (19,013) (19,013) (19,013) 1 . မာ 89,999 \$ 217,080 127,081 217,080 (2,380,126) (2,380,126) \$ (2,319,594) 62,281 1,487,714 \$ 1,487,714 1,425,433

Unassigned (deficit) Total Fund Balances TOTAL LIABILITIES, DEFERRED INFLOWS OF

Subsequent year expenditures

Encumbrances

Capital Projects

**RESOURCES AND FUND BALANCES** 

Page 15

ĹЦ.
$\triangleleft$
R
ō
0
Ш
F
$\overline{\Box}$
5
A
Ż

# KENOSHA COUNTY COMBINING STATEMENT OF REVENUES, EXPENDITURES, AND CHANGES IN FUND BALANCES NONMAJOR GOVERNMENTAL FUNDS - SPECIAL REVENUE FUNDS For the Year Ended December 31, 2019

		For the Y	ear Ended De	For the Year Ended December 31, 2019	6			ł
	Housing	Health	Federated Library	Geographic Information	Federal Equitable	Sheriff Federal Equitable	Federal Inmate	I otal Nonmajor Special Revenue
	Authority	Department	System	Systems	Sharing	Sharing	Fund	Funds
REVENUES Taxes	69	\$ 1.161.863	\$1.593.780	، ج	сн сн	، ب	en en	\$ 2.755.643
Licenses and permits	6 90	463,865	i i	( ));	4	I	*	
Intergovernmental revenues	x	4,910,226	572,651	ž	E.		5,958,007	11,440,884
Charges for services	e	2,013,684		1302		ı	20	2,013,684
Investment income	39		)) )	8	3	ı	н	39
Miscellaneous income	43,297	73,660	×		1	1	t:	116,957
Total Revenues	43,336	8,623,298	2,166,431				5,958,007	16,791,072
EXPENDITURES								
Current Health	30	8.423.238	9	,		()	я	8,423,238
Public Safety	10			I	ž	37,290	5,108,531	5,145,821
Education and recreation	ĸ		2,166,431	1		15		2,166,431
Conservation and development	45,851	:040		975	9	ά <b>!</b>	a	46,826
Capital Outlay	3	81,857			1	*	2	81,857
Total Expenditures	45,851	8,505,095	2,166,431	975	5	37,290	5,108,531	15,864,174
Excess (deficiency) of revenues over expenditures	(2,515)	118,203		(975)	ľ	(37,290)	849,476	926,899
OTHER FINANCING SOURCES (USES)								
General obligation debt issued	3	000'06	8		,		3	000'06
Transfers in	ı	•	×	*		65,020	2	65,020
Transfers out	K)		Ť	38	(65,020)	0.00	(849,476)	(914,496)
Total Other Financing Sources (Uses)	÷	90,000		3	(65,020)	65,020	(849,476)	(759,476)
Net change in fund balance	(2,515)	208,203	Ť	(975)	(65,020)	27,730	3	167,423
FUND BALANCES Beginning of year	31,049	1,253	42	23,309	65,020	1993	×.	120,673

Page 16

288,096

Э

θ

27,730

ω 0

Э

22,334

ъ

42

ŝ

209,456

φ

\$ 28,534

FUND BALANCES - END OF YEAR

# KENOSHA COUNTY COMBINING STATEMENT OF REVENUES, EXPENDITURES, AND CHANGES IN FUND BALANCES NONMAJOR GOVERNMENTAL FUNDS - CAPITAL PROJECTS FUNDS For the Year Ended December 31, 2019

	Parkland Development	Public Safety ent Building	jo ≯ po	Energy Reduction Technology		Public Safety Access Point Proiect	Other Capital Projects	Nonmajor Capital Projects Funds
REVENUES Toxoo		θ		e e			\$ 32.101	\$ 22.101
l axes Internovernmental revenues	€	•	( )	•	( )		-	1 2
Chargeventine tevenues		(0)	9				47.958	47.958
Investment income		1	8 (0		8	1	182,839	182,839
Miscellaneous income	1,238,237	2	1			ł	49,537	1,287,774
Total Revenues	1,238,237	2	$\left  \cdot \right $				1,535,220	2,773,457
EXPENDITURES								
Current General covernment		()	9			3	43.003	43,003
Conservation and development		x			),	ž	51,453	51,453
Capital Outlay	277,757		357,163	103,267	67	19,013	13,123,759	13,880,959
Debt Service Interest, fiscal charges and debt issuance costs		,	9			1	305.192	305.192
Total Expenditures	277,757		357,163	103,267	67	19,013	13,523,407	14,280,607
Excess (deficiency) of revenues over expenditures	960,480		(357,163)	(103,267)	<u>- [10</u>	(19,013)	(11.988,187)	(11,507,150)
OTHER FINANCING SOURCES (USES)								
General obligation debt issued		I	*	150,000	8		25,260,000	25,410,000
Premium on issuance of debt		,	8		6	<u>9)</u>	109,170	109,170
Transfers in		- 227	227,383		ġ	<u>N</u>	381,225	608,608
Transfers out	2	1	a l			(164,559)	(14,358,115)	(14,522,674)
Total Other Financing Sources (Uses)		- 227	227,383	150,000	8	(164,559)	11,392,280	11,605,104
Net change in fund balance	960,480		(129,780)	46,733	33	(183,572)	(595,906)	97,956
FUND BALANCES Beginning of year (deficit)	527,234		(2,250,346)	170,347	47	164,559	8,820,458	7,432,252

Page 17

FUND BALANCES - END OF YEAR (deficit) \$1,487,714 \$ (2,380,126) \$217,080 \$ (19,013) \$ 8,224,552 \$ 7,530,208



#### KENOSHA COUNTY COMBINING STATEMENT OF NET POSITION INTERNAL SERVICE FUNDS December 31, 2019

	Human Services Building	Health Insurance	Workers Compensation	General Liability Insurance	Totals
ASSETS					
Current assets					
Cash and cash equivalents	\$ 638,480	\$ 3,222,397	\$ 2,194,791	\$ 209,182	\$ 6,264,850
Accounts receivable	340	334,920		385	334,920
Property taxes receivable	239,105	8			239,105
Due from other funds	(#):	=		( <del>)</del>	
Prepaid items	5 <b>7</b> .0		3 <b>7</b> 5	<u>्य</u>	-
Total current assets	877,585	3,557,317	2,194,791	209,182	6,838,875
Noncurrent assets					
Restricted cash and investments	-	583,200	9 <b>4</b> 5	438,659	1,021,859
Deposit in WMMIC		5	373	1,157,860	1,157,860
Capital assets					
Land and construction in progress	682,623	in	( <b>7</b> )	2.#L	682,623
Buildings and improvements	7,449,652	Ш.	1		7,449,652
Machinery and equipment	638,654		2 <b>=</b> 2	2. <del>1</del> . 1	638,654
Accumulated depreciation	(7,840,018)				(7,840,018)
Total capital assets	930,910		<u> </u>		930,910
Total noncurrent assets	930,910	583,200	<u> </u>	1,596,519	3,110,630
Total Assets	1,808,495	4,140,517	2,194,791	1,805,701	9,949,505
LIABILITIES					
Current liabilities					
Accounts payable	67,790	492,840	188		560,818
Claims payable	240	2,147,000	2,194,604	1,805,701	6,147,305
Due to other funds	152				
Other current liabilities	14,932	677			15,609
Total current liabilities	82,722	2,640,517	2,194,792	1,805,701	6,723,732
Total Liabilities	82,722	2,640,517	2,194,792	1,805,701	6,723,732
DEFERRED INFLOWS OF RESOURCES					
Deferred property tax levy	239,105	~	120	1.4	239,105
Deletted property tax levy	239,105				239,105
NET POSITION				. <u> </u>	200,100
Net investment in capital assets	930,910	1 ==	11.55	11.227	930,910
Unrestricted	555,757	1,500,000	(0)	0	2,055,758
Omesticieu		1,000,000	(0)	0	2,000,100
Total Net Position	\$ 1,486,668	\$ 1,500,000	\$ (0)	\$ 0	\$ 2,986,668

×.

# UNAUDITED/DRAFT

# KENOSHA COUNTY COMBINING STATEMENT OF REVENUES, EXPENSES AND CHANGES IN FUND NET POSITION INTERNAL SERVICE FUNDS For the Year Ended December 31, 2019

	Human Services Building	Health Insurance	Workers Compensation	General Liability Insurance	Totals
<b>OPERATING REVENUES</b> Charges for services Total Operating Revenues	\$ 569,749 569,749	\$ 25,321,843 25,321,843	\$ 982,012 982,012	\$ 958,182 958,182	\$ 27,831,786 27,831,786
<b>OPERATING EXPENSES</b> Operations and maintenance Depreciation and amortization Total Operating Expenses	240,568 90,843 331,411	25,366,633 25,366,633	1,050,224	1,035,434 1,035,434	27,692,859 90,843 27,783,703
Operating (loss)	238,337	(44,790)	(68,212)	(77,252)	48,083
NON-OPERATING REVENUES (EXPENSES) General property taxes Intergovernmental grants Investment income Miscellaneous income Interest and fiscal charges Total Non-operating Revenues (Expenses)	227,105	44,789 	68,212 68,212	11,223 66,029 77.252	227,105 44,789 79,435 66,029 86,029
Income (Loss) Before Transfers	465,442	(1)	(0)	(0)	465,440
<b>TRANSFERS</b> Transfers in Transfers out	45,000 (970,821) (925,821)			* -( <u>)</u>	45,000 (970,821) (925,821)
Change in net position	(460,379)	(1)	(0)	(0)	(460,381)
Total net position at the beginning of year	1,947,046	1,500,001	*	×	3,447,047
Total net position at end of year	\$ 1,486,667	\$ 1,500,000	\$ (0)	\$ (0)	\$ 2,986,666

Page 19

Kenosha



County

#### BOARD OF SUPERVISORS

#### RESOLUTION NO.

# Subject: REQUEST TO APPROVE THE APPOINTMENT OF THOMAS SANTARELLI TO THE KENOSHA COUNTY CIVIL SERVICE COMMISSION.

Original	Corrected	2nd Correction 🗖	Resubmitted 🗖
Date Submitted: Fe	bruary 18, 2020	Date Resubmitted:	
Submitted By: Judio Finance/Administrat	ciary & Law Enforcement and ion Committees		
Fiscal Note Attached		Legal Note Attached 🗖	
	ra-Lin Tapa on of Human Resources	Signature: Mara-fin	Tappa

- WHEREAS, pursuant to County Executive Appointment 2019/20-30, the County Executive has appointed Thomas Santarelli to serve on the Kenosha County Civil Service Commission; and
- WHEREAS, the Judiciary & Law Enforcement and Finance/Administration Committees of the Kenosha County Board of Supervisors has reviewed the request of the County Executive for confirmation of the above-named to serve on the Kenosha County Civil Service Commission and is recommending to the County Board the approval of the appointment,
- NOW, THEREFORE, BE IT RESOLVED that the Kenosha County Board of Supervisors confirms the appointment of Thomas Santarelli to the Kenosha County Civil Service Commission. Mr. Santarelli's appointment shall be effective immediately and shall continue until the 31<sup>st</sup> day of December 2024, or until a successor is appointed by the County Executive and confirmed by the Kenosha County Board of Supervisors. Mr. Santarelli will serve without pay, but will receive a per diem. He will be succeeding himself.

Santarelli Appointment Resolution – 02-18-2020 Page 2

JUDICIARY & LAW ENFORCEMENT COMMLTTEE				
IN	<u>Aye</u>	No	<u>Abstain</u>	Excused
Boyd Frederick, Chairman	<u>t</u>			
Jeffer auf Det Jeffer and States				
Monica yunas	Ľ			
Monica Yuhas David Celebre	P			
Zack Rodriguez				

FINANCE & ADMINISTRATION COMMITTEE	1.20			
$\bigcirc$	Aye	<u>No</u>	<u>Abstain</u>	<u>Excused</u>
Terry Rose, Chairman	×			
Run Luch	Ø			
Rohald Frederick, Vice Chair	Ŋ			
Toward Dolla	X			
Edward Kubicki	Ð			
John O'Day John Danuholt John Wamboldt	φ¢.			
				×

John Poole



# COUNTY OF KENOSHA

**OFFICE OF THE COUNTY EXECUTIVE** Jim Kreuser, County Executive 1010 – 56<sup>th</sup> Street, Third Floor Kenosha, Wisconsin 53140 (262) 653-2600 Fax: (262) 653-2817

### **ADMINISTRATIVE PROPOSAL**

#### **COUNTY EXECUTIVE APPOINTMENT 2019/20-30**

#### **RE: KENOSHA COUNTY CIVIL SERVICE COMMISSION**

#### TO THE HONORABLE KENOSHA COUNTY BOARD OF SUPERVISORS:

Placing special trust in his judgment and based upon his qualifications, I hereby submit to the Honorable Kenosha County Board of Supervisors for its review and approval the name of

Mr. Thomas Santarelli Madrigrano, Aiello & Santarelli, LLC 1108 56<sup>th</sup> Street Kenosha, WI 53140

to serve a five-year term on the Kenosha County Civil Service Commission beginning immediately upon confirmation of the County Board and continuing until the 31<sup>st</sup> day of December, 2024 or until a successor is appointed by the County Executive and confirmed by the Kenosha County Board of Supervisors.

Since his last appointment in October, 2016, Mr. Santarelli has attended 21 of the 22 meetings held. His 1 absence was excused.

Mr. Santarelli will serve without pay, but will receive a per diem. Mr. Santarelli will be succeeding himself

Respectfully submitted this 30<sup>th</sup> day of January, 2020.

in Kreuser

Jim Kreuser Kenosha County Executive

#### COUNTY OF KENOSHA OFFICE OF THE COUNTY EXECUTIVE JIM KREUSER

#### APPOINTMENT PROFILE KENOSHA COUNTY COMMISSIONS, COMMITTEES, & BOARDS

(Please type or print	:)						
Name: Thomas		M.	Santarelli				
First		Middle	Last				
Residence Address:	4277 98th St.,	Pleasant Prair	ie, WI 53158				
Previous Address if	Previous Address if above less than 5 years: N/A						
Occupation: Madr		Santarelli, LL					
	Company		Title				
Business Address:							
Telephone Number:	Residence		Business 262.657.2000				
Daytime Telephone	Number: 262.0	657.2000					
Mailing Address Pro	eference: Busine	ss ( )	Residence (X)				
Email Address:t	s@kenoshalaw.c	om					
Do you or have you past 5 years?	done business w Yes ( )	ith any part of No ( X	Kenosha County Government in the				
If yes, please attach	a detailed docum	ient,					
	bor, business or		public service organizations, social or ganization, and indicate if it was a				
1		ALL PRODUCT PRODUCT AND ADDRESS AND ADDRESS AD	olic Academy, Boys and Girls Club				
<u>All volunteer posit</u>	tions with the abo	ove organizatio	ons and continue to be involved.				
Special Interests: In	dicate organizati	ons or activitie	es in which you have a special interest				

Special Interests: Indicate organizations or activities in which you have a special interest but may not have been actively involved.

\*If more space is needed, please attach another sheet.

Kenosha County Commissions, Committees, & Boards Appointment Profile - Page 2

Nominee's Supervisory District 18 (Monica M. Yuhas)

Governmental Services: List services with any governmental unit. N/A

Additional Information: List any qualifications or expertise you possess that would benefit the Board, Committee, Commission, etc.

I have sat on the Committee the past three years and believe that I offer a different perspective for the existing members.

Conflict Of Interest: It would be inappropriate for you, as a current or prospective appointee, to have a member of your immediate family directly involved with any action that may come under the inquiry or advice of the appointed board, commission, or committee. A committee member declared in conflict would be prohibited from voting on any motion where "direct involvement" had been declared and may result in embarrassment to you and/or Kenosha County.

Signature of Nominee

January 8, 2020 Date

Please Return To: Kenosha County Executive 1010 – 56th Street Kenosha, WI 53140

(For Office Use Only)

Appointed	To:
-----------	-----

Commission/Committee/Board

- m	<b>n</b> ·	
1 Arm	HAMINT	11120
I CIIII.	DCAIIU	11112
Term:		

Ending

Confirmed by the Kenosha County Board on:

New Appointment

Reappointment \_\_\_\_\_

Previous Terms:





# County

#### BOARD OF SUPERVISORS

#### **RESOLUTION NO.**

Subject: <u>Comprehensive Plan Amendment</u>, Planning, Development & Extension Education Committee, 19600 – 75<sup>th</sup> Street, Suite 185-3, Bristol, WI 53104 (Sponsor), requests approval of Draft Annual Report, "A Multi-Jurisdictional Comprehensive Plan for Kenosha County: 2035, 2019 Annual Report"

Original	Corrected	2nd Correction $\Box$	Resubmitted $\Box$
Date Submitted:	March 17, 2020	Date Resubmitted:	
Submitted By: Extension Education	Planning, Development & on Committee		
Fiscal Note Attach	ed 🗖	Legal Note Attached	n 11
	ly M. Buehler, Director of Planning and Development	Signature:	Queller

- WHEREAS, in compliance with Wisconsin's comprehensive planning law set forth in Section 66.1001 of the Wisconsin Statutes, Kenosha County adopted a Multi-Jurisdictional Comprehensive Plan for Kenosha County: 2035 on April 20, 2010; and,
- WHEREAS, the City of Kenosha, Villages of Bristol, Genoa City, Paddock Lake, Pleasant Prairie, Salem Lakes, Somers, Twin Lakes and Towns of Brighton, Paris, Randall, Somers and Wheatland also adopted said comprehensive plan; and,
- WHEREAS, the Planning, Development & Extension Education Committee, 19600 75<sup>th</sup> Street, Suite 185-3, Bristol, WI 53104 (Sponsor), requests approval of Draft Annual Report, "A Multi-Jurisdictional Comprehensive Plan for Kenosha County: 2035, 2019 Annual Report" and,
- WHEREAS, the Department of Planning and Development has published said request in accordance to State Statutes; and
- WHEREAS, the Kenosha County Multi-Jurisdictional Comprehensive Plan Advisory Committee held a meeting on February 18, 2020, and recommended approval of the request; and,
- WHEREAS, the Kenosha County Planning, Development & Extension Education Committee held a public hearing on the request on March 11, 2020, and recommended approval of the request.

Resolution – Comprehensive Plan 2035 – 2019 Annual Report Page 2

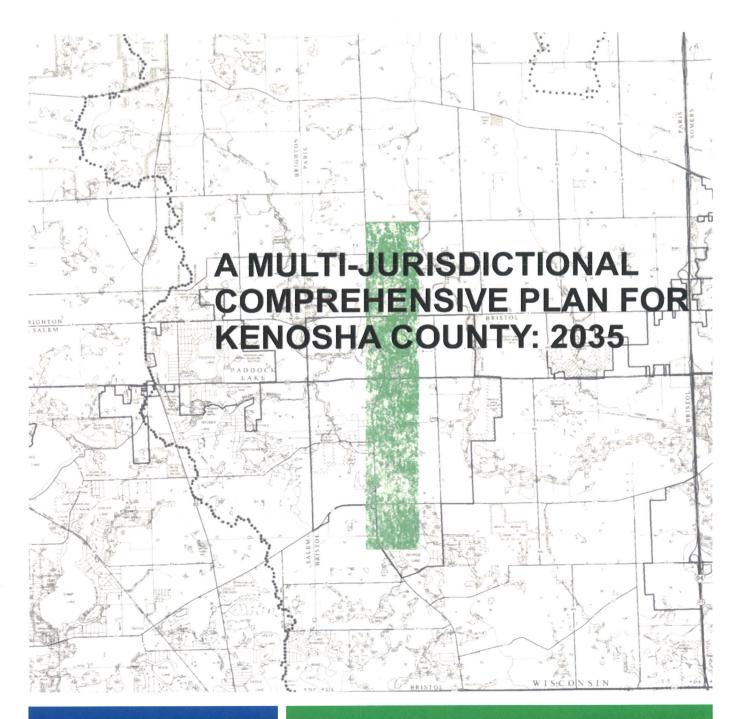
NOW, THEREFORE, BE IT RESOLVED that pursuant to Sections 59.69 and 66.1001(4) of Wisconsin Statutes, the Kenosha County Board of Supervisors hereby approve/accept the Draft Annual Report, "A Multi-Jurisdictional Comprehensive Plan for Kenosha County: 2035, 2019 Annual Report".

NOW, THEREFORE, BE IT FURTHER RESOLVED that the Kenosha County Board of Supervisors enact an ordinance adopting the comprehensive plan change.

Approved by:

PLANNING, DEVELOPMENT & EXTENSION EDUCATION COMMITTEE	Aye	<u>No</u>	<u>Abstain</u>	Excused
Erin Decker, Chair	Ø			
John Poole, Vice Chair	Þ			
Michael Skalitzky				Æ
Lach Rodriguez	R			
Mark Nordigian	Ø			

G:\RESOLUTIONS\Resolutions 2020\03-2020 Comp Plan Annual Report Resolution.doc



2019

# ANNUAL REPORT



#### PREPARED BY:

Ben Fiebelkorn, Senior Land Use Planner Kenosha County Department of Planning & Development

Kenosha County Officials	Multi-Jurisdictional Comprehensive Planning Advisory Committee
County Executive	Voting Members
Jim Kreuser	
	Erin DeckerPlanning, Development & Extension Education Committee
County Board of Supervisors	Chairperson
Daniel C. Esposito – Chairman	John HollowayTown of Paris
John J. O' Day – Vice Chairman	Vice-Chairperson
William Grady	Jeff Labahn City of Kenosha
Terry Rose	Mike Farrell
Jeffrey Gentz	Jean Werbie-Harris
Laura Belsky	Dennis Faber
David Celebre	George Stoner
Edward Kubicki	Sue Crane
Daniel Gaschke	Mark MolinaroTown of Somers
Zach Rodriguez	a de la constante en constante en la constante en constante en constante de la constante de la constante de la
John J. O'day	William GlembockiTown of Wheatland
Andy Berg	New Mathematica
Ronald J. Frederick	Non-Voting Members
Gabe Nudo	
John Franco	Heather Wessling-Grosz Kenosha Area Business Alliance (KABA)
Boyd Frederick	Nelson Ogbuagu
Amy Maurer	Mark EdquistFarming Community Representative
Jeff Wambolt	Pat FinnemoreKenosha Unified School District
Monica Yuhas	Colleen Fisch
Michael J. Skalitzky	Tim PopandaVillage of Paddock Lake
John Poole	Sandie HansenCitizen Representative
Mark Nordigan	Robert StollTown of Randall
Erin Decker	John GendronWestosha Central High School District
Dennis Elverman	Lena SchlaterRealty Industry Representative
	Clement Abongwa Kenosha County Department of Public Works
	Nancy WashburnBuilding Industry Representative
	Lon Wienke Village of Twin Lakes
	Alternate Advisory Committee Voting Members: Rich Schroeder, City of Kenosha Randy Kerkman, Village of Bristol; Peggy Herrick, Village of Pleasant Prairie; Brac Zautcke, Village of Salem Lakes; Jason Peters, Village of Somers; Dave Devito, Town of Brighton; Ron Buttke, Town of Paris; Jason Peters, Town of Somers; Sheila Siegler Town of Wheatland.
Planning, Development & Extension	Staff Support
Education Committee Members	
	Kenosha County
Erin Decker - Chairperson	Andy Buehler Director, Division of Planning Operations
Michael J. Skalitzky - Vice-Chairperson	Ben Fiebelkorn Senior Land Use Planner
Mark Nordigan Zaak Badaiswaa	Mark Jenks County Conservationist
Zach Rodriguez John Poole	

#### 8

# Contents

IN1	RODUCTION	. 1
	USE OF THE PLAN TO GUIDE COUNTY ACTIVITIES	1

#### LAND USE PLAN MAP AMENDMENTS: 2019

CITY OF KENOSHA	.1
VILLAGE OF BRISTOL	.2
VILLAGE OF PLEASANT PRAIRIE	.3
VILLAGE OF PADDOCK LAKE	.4
VILLAGE OF SALEM LAKES	.4
VILLAGE OF SOMERS	.4
TOWN OF WHEATLAND	.4
KENOSHA COUNTY (unincorporated areas)	.4
KENOSHA COUNTY PLANNED LAND USE MAP	.7

#### **RECOMMENDED PROGRAMS & PRIORITIES**

ARICULTURAL, NATURAL, & CULTURAL RESOURCES ELEMENT (CHAPTER VIII)	8
LAND USE ELEMENT (CHAPTER IX)	10
HOUSING ELEMENT (CHAPTER X)	11
TRANSPORTATION ELEMENT (CHAPTER XI)	11
UTILITIES AND COMMUNITY FACILITIES ELEMENT (CHAPTER XII)	12
ECONOMIC DEVELOPMENT ELEMENT (CHAPTER XIII)	13
INTERGOVERNMENTAL COOPERATION ELEMENT (CHAPTER XIV)	14
ZONING ORDINANCES	15
UPDATED INVENTORY DATA	16

#### **PROPOSED PLAN AMENDMENTS**

Proposed Plan Text Amendme	S	1	6
----------------------------	---	---	---

#### SUMMARY

SUMMARY OF RECOMMENDED PROGRAMS AND PRIORITES	16
SUMMARY OF UPDATED INVENTORY DATA	17

#### INTRODUCTION

Per Part 8 of Chapter XV – Implementation Element of the multi-jurisdictional comprehensive plan (A *Multi-Jurisdictional Comprehensive Plan for Kenosha County: 2035*), the Kenosha County Planning and Development Department has prepared this draft annual report on plan implementation for review by local governments and County officials. This draft annual report includes a list of map amendments made to the plan during the year; major changes to County or local ordinances made to implement the plan (such as the adoption of new zoning districts); a list of new or updated plans related to the multi-jurisdictional comprehensive plan (such as farmland protection or park and open space plans); a list of updated inventory information available from the County or Southeastern Wisconsin Regional Planning Commission (SEWRPC); proposed plan text amendments; and other information identified by local or County officials.

The following is an inventory of work products and other activities related to the *multi-jurisdictional* comprehensive plan conducted by Kenosha County Department of Planning & Development during the period of January 1, 2019 – December 31, 2019.

#### Use of the Plan to Guide County Activities

The multi-jurisdictional comprehensive plan (A Multi-Jurisdictional Comprehensive Plan for Kenosha County: 2035) served as a guide in the creation and implementation of several County activities. Below is a summary of select key programs implemented from the multi-jurisdictional comprehensive plan.

None.

#### LAND USE PLAN MAP AMENDMENTS: 2019

The following is a list of land use plan map amendments that have been made to the multi-jurisdictional comprehensive plan during the period of January 1, 2019 – December 31, 2019.

 $\Delta$  Notes that an amendment to the Adopted Land Use Plan Map for Kenosha County: 2035 (Map 65) was required. Comparisons of plan categories between the local plan maps and the County map are shown in Appendix S of the multi-jurisdictional comprehensive plan.

#### City of Kenosha

#### <u>Ordinance No. 13-19</u> $\Delta$

An ordinance amending the comprehensive plan for the City of Kenosha. The Amendment changes the land use designation from "Government and Institutional" to "Medium Density Residential" on tax key parcel number 08-222-26-426-030 in the City of Kenosha. Adopted by the City of Kenosha on March 8, 2019.

Ordinance No. 16-19  $\Delta$ 

An ordinance amending the comprehensive plan for the City of Kenosha. The Amendment changes the land use designation from "Industrial" to "Commercial" on tax key parcel number 07-222-19-301-035 in the City of Kenosha. Adopted by the City of Kenosha on March 22, 2019.

#### Ordinance No. 32-19

An ordinance amending the comprehensive plan for the City of Kenosha. The Amendment removes property from the 100-year floodplain on tax key parcel numbers 03-122-04-426-021, 03-122-04-426-033, 03-122-04-126-032, 03-122-04-126-035 & 03-122-04-126-041 in the City of Kenosha. Adopted by the City of Kenosha on June 7, 2019.

#### Ordinance No. 37-19 $\Delta$

An ordinance amending the comprehensive plan for the City of Kenosha. The Amendment changes the land use designation from "Government and Institutional" to "High Density Residential" on tax key parcel numbers 11-223-30-128-004 & 11-223-30-128-003 in the City of Kenosha. Adopted by the City of Kenosha on June 21, 2019.

#### Ordinance No. 39-19 $\Delta$

An ordinance amending the comprehensive plan for the City of Kenosha. The Amendment changes the land use designation from "Industrial" to "Commercial" on tax key parcel number 07-222-13-402-015 in the City of Kenosha. Adopted by the City of Kenosha on July 8, 2019.

#### Ordinance No. 54-19 $\Delta$

An ordinance amending the comprehensive plan for the City of Kenosha. The Amendment changes the land use designation from "Medium Density Residential" to "High Density Residential" on tax key parcel numbers 08-222-35-280-040, 08-222-35-280-041 & 08-222-35-280-044 in the City of Kenosha. Adopted by the City of Kenosha on September 20, 2019.

#### Ordinance No. 58-19 $\Delta$

An ordinance amending the comprehensive plan for the City of Kenosha. The Amendment changes the land use designation from "High Density Residential" to "Commercial" on tax key parcel numbers 08-222-34-452-031 in the City of Kenosha. Adopted by the City of Kenosha on October 11, 2019.

#### Ordinance No. 60-19 $\Delta$

An ordinance amending the comprehensive plan for the City of Kenosha. The Amendment changes the land use designation from "Commercial" to "Medium-High Density Residential" on tax key parcel number 11-223-30-483-013 in the City of Kenosha. Adopted by the City of Kenosha on October 11, 2019.

#### Village of Bristol

#### Ordinance No. 2019-1 $\Delta$

An ordinance amending the comprehensive plan for the Village of Bristol. The Amendment changes the land use designation from "Commercial" and "Isolated Natural Resources Area" to "Commercial", "Rural-Density Residential" and "Isolated Natural Resources Area" on tax key parcel number 37-4-121-313-0402 in the Village of Bristol. Adopted by the Village of Bristol on January 14, 2019.

#### <u>Ordinance No. 2019-2</u> $\Delta$

An ordinance amending the comprehensive plan for the Village of Bristol. The Amendment changes the land use designation from "Office/Professional Services" to "Business/Industrial Park" on tax key parcel numbers 37-4-121-242-0201 & 37-4-121-242-0301 in the Village of Bristol. Adopted by the Village of Bristol on January 14, 2019.

#### Village of Pleasant Prairie

#### <u>Ordinance No. 19-02</u> $\Delta$

An ordinance to amend the Village 2035 Land Use Plan Map 9.9 on the properties general located between 116<sup>th</sup> and 128<sup>th</sup> Streets east of Sheridan Road, located in U.S. Public Land Survey Section 31, Township 1 North, Range 23 East and further identified as Tax Parcel Numbers 93-4-123-311-0070; 93-4-123-311-0201; 93-4-123-311-0204; 93-4-123-314-0410; 93-4-123-314-0104 thru 93-4-123-314-0150; 93-4-123-314-0174 thru 93-4-123-314-0220; 93-4-123-314-0242 thru 93-4-123-314-0286; and 93-4-123-314-0312 thru 93-4-123-314-0330:

- To amend the Village 2035 Land Use Plan Map 9.9 to change the Low-Medium Density Residential, Commercial and Mixed Use Lands (CT) with an Urban Reserve Area land use designations to the Park, Recreational and Other Open Space lands on the properties. The Isolated Natural Resource Area and the wetland land use designations on the properties will remain unchanged.
- 2. To update Appendix 10-3 of the Village of Pleasant Prairie Wisconsin, 2035 Comprehensive Plan to reflect the above noted changes to the 2035 Land use Plan Map 9.9.

Adopted by the Village of Pleasant Prairie on February 4, 2019.

#### Ordinance No. 19-13 $\Delta$

An ordinance to amend the Village 2035 Land Use Plan Map 9.9 to change Lots 1 and 3 of CSM 2893 generally located east of 9201 Wilmot Road and further identified as a part of Tax Parcel Number 91-4-122-084-0104:

- 1. The field delineated wetlands as shown and legally described on Lots 1 and 3 of CSM 2893 are hereby placed within the Park, Recreational and Other Open Space lands with a field verified wetland land use designation on the Village 2035 Land Use Plan Map 9.9.
- 2. Appendix 10-3 of the Village of Pleasant Prairie Wisconsin, 2035 Comprehensive Plan is being amended and updated to reflect the above noted changes to the 2035 Land Use Plan Map 9.9.

Adopted by the Village of Pleasant Prairie on June 17, 2019.

#### <u>Ordinance No. 19-17</u> $\Delta$

An ordinance to amend the 2035 Land Use Plan Map 9.9 to show the wetlands located on the vacant property located on the vacant property identified as Tax parcel Number 91-4-122-072-0108, as shown and legally described on Exhibit 1, within the Park, Recreational and Other Open Space lands

with a field verified wetland land use designation and the remainder of the land to remain within the Commercial land use designation with the Freeway Oriented Service center designation being removed.

To update Appendix 10-3 of the Village of Pleasant Prairie Wisconsin, 2035 Comprehensive Plan to reflect the above noted changes to the 2035 Land Use Plan Map 9.9.

Adopted by the Village of Pleasant Prairie on July 1, 2019.

#### Ordinance No. 19-30

An ordinance to amend the 2035 Land Use Plan Map 9.9 to correct the 10-year floodplain land use designations pursuant to the FEMA approved floodplain boundary adjustment (Letter of Map Revision (LOMR) Case No. 18-05-1772P as effective August 9, 2019) associated with the recently completed Uline headquarters office building (H2) located at 12100 Uline Place as shown on Exhibits 1 and 2; and

To update Appendix 10-3 of the Village of Pleasant Prairie Wisconsin, 2035 Comprehensive Plan to reflect the above noted changes to the 2035 Land Use Plan Map 9.9.

Adopted by the Village of Pleasant Prairie on September 16, 2019.

#### Village of Paddock Lake

None.

#### Village of Salem Lakes

None.

#### Village of Somers

#### <u>Ordinance No. ?</u> $\Delta$

An ordinance to amend the land use plan map for the Village of Somers (Map 80) as adopted in the Multi-Jurisdictional Comprehensive Plan for Kenosha County 2035 to change the land use category from "Commercial", and "Primary Environmental Corridor" to "High-Density Residential", "Commercial" and "Primary Environmental Corridor" on tax parcel 82-4-222-104-0342, 82-4-222-104-0330 & 82-4-222-104-0201 in the Village of Somers. Adopted by the Village of Somers on April 23, 2019.

#### <u>Ordinance No. ?</u> $\Delta$

An ordinance to amend the land use plan map for the Village of Somers (Map 80) as adopted in the Multi-Jurisdictional Comprehensive Plan for Kenosha County 2035 to change the land use category from "Medium-Density Residential", "High-Density Residential" and "Primary Environmental Corridor" to "High-Density Residential" and "Primary Environmental Corridor" on tax parcel 83-4-223-192-0580 & 83-4-223-192-0590 in the Village of Somers. Adopted by the Village of Somers on November 26, 2019.

#### **Town of Wheatland**

None.

#### Kenosha County

#### Ordinance No. 2019-18 $\Delta$

An ordinance to amend the multi-jurisdictional comprehensive plan (A Multi-Jurisdictional Comprehensive Plan for Kenosha County 2035) to change the land use category from Farmland Protection, Rural-Density Residential, Secondary Environmental Corridor and Non-Farmed Wetland to Farmland Protection, Rural-Density Residential, Suburban-Density Residential, Secondary Environmental Corridor and Non-Farmed Wetland to Paris. Adopted by Wetland on tax parcel 45-4-221-111-0107 & 45-4-221-111-0102 in the Town of Paris. Adopted by Kenosha County on February 20, 2019.

#### <u>Ordinance No. 2019-21</u> $\Delta$

An ordinance to amend the multi-jurisdictional comprehensive plan (A Multi-Jurisdictional Comprehensive Plan for Kenosha County 2035) to change the land use category from Farmland Protection & SEC to Suburban-Density Residential, Farmland Protection & SEC on tax parcel 45-4-221-352-0303 in the Town of Paris. Adopted by Kenosha County on February 20, 2019.

#### Ordinance No. 2019-23 $\Delta$

An ordinance to amend the multi-jurisdictional comprehensive plan (A Multi-Jurisdictional Comprehensive Plan for Kenosha County 2035) to change the land use category from General Agricultural & Open Land to General Agricultural & Open Land and Rural-Density Residential on tax parcel 30-4-220-294-0400 in the Town of Brighton. Adopted by Kenosha County on February 20, 2019.

#### Ordinance No. 2019-9 $\Delta$

An ordinance to amend the multi-jurisdictional comprehensive plan (A Multi-Jurisdictional Comprehensive Plan for Kenosha County 2035) to change the land use category from Farmland Protection and SEC to Farmland Protection, SEC and Rural-Density Residential on tax parcel 30-4-220-252-0300 in the Town of Wheatland. Adopted by Kenosha County on October 16, 2019.

#### Ordinance No. 2019-4 $\Delta$

An ordinance to amend the multi-jurisdictional comprehensive plan (A Multi-Jurisdictional Comprehensive Plan for Kenosha County 2035) to change the land use category from Farmland Protection and SEC to Farmland Protection, SEC and Rural-Density Residential on tax parcel 45-4-221-333-0400 in the Town of Paris. Adopted by Kenosha County on August 21, 2019.

#### Ordinance No. 2019-29 $\Delta$

An ordinance to amend the multi-jurisdictional comprehensive plan (A Multi-Jurisdictional Comprehensive Plan for Kenosha County 2035) to change the land use category from Farmland Protection and Isolated Natural Resource Area to Rural-Density Residential, General Agricultural & Open Land and Isolated Natural Resource Area on tax parcel 45-4-221-061-0150 in the Town of Paris. Adopted by Kenosha County on April 17, 2019.

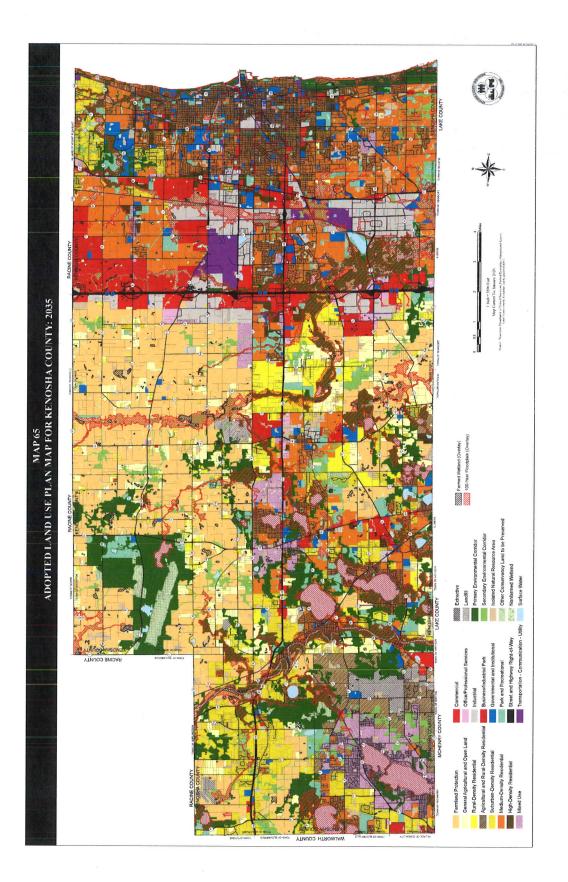
#### <u>Ordinance No. 2019-31</u> $\Delta$

An ordinance to amend the multi-jurisdictional comprehensive plan (A Multi-Jurisdictional Comprehensive Plan for Kenosha County 2035) to change the land use category from Farmland Protection to General Agricultural & Open Land and Suburban-Density Residential on tax parcel 45-4-221-333-0201 in the

Town of Paris. Adopted by Kenosha County on April 17, 2019.

#### Ordinance No. 2019-29 $\Delta$

An ordinance to amend the multi-jurisdictional comprehensive plan (A Multi-Jurisdictional Comprehensive Plan for Kenosha County 2035) to change the land use category from Farmland Protection and SEC to Farmland Protection, Rural-Density Residential and SEC on tax parcel 30-4-220-231-0100 in the Town of Brighton. Adopted by Kenosha County on March 26, 2019.



7

#### **RECOMMENDED PROGRAMS & PRIORITIES**

Part 7 of Chapter XV – Implementation Element, included a compilation of programs from each of the plan elements to implement the recommendations set forth in the plan. These programs were to be considered as having the highest priority in implementing the plan and were not listed in priority order.

The following are those recommended high-priority programs as included in the Implementation Element and how they have been addressed by Kenosha County staff during the period of January 1, 2019 – December 31, 2019. The recommended programs have been categorized as completed, continuous, inprogress, not addressed, or discontinued (see table below).

Completed ✓	Continuous ∞	In-Progress ~	Not Addressed ≠	Discontinued Ø
Programs that	Programs that are	Programs that	Programs that	Programs that
have been	on-going	have been	have not yet been	have been
addressed and	throughout the	addressed but are	addressed	discontinued
completed	plan year 2035	not yet complete		

Note: The following information on recommended programs is up to date and accurate to the best of County staff's knowledge at the time of publication.

#### Agricultural, Natural, & Cultural Resources Element (Chapter VIII)

- Program: Continue to support the Kenosha County Planning and Development Department in its efforts to protect land and water resources, including farmland, and to implement recommendations set forth in the County Land and Water Resource Management Plan.
- ≠Program: Study the concept of a transfer of development rights (TDR) program and/or a purchase of development rights (PDR) program for local and county government use that focuses on the protection of agricultural areas.
- Program: Update the Kenosha County Farmland Preservation Plan to reflect changes to the Wisconsin Farmland Preservation Program approved by the State Legislature in response to the Working Lands Initiative report. Encourage local governments to participate in developing and implementing the updated County Farmland Preservation Plan. (plan not implemented)
- **Program:** Designate Agricultural Enterprise Areas (AEA) containing contiguous lands devoted primarily to agricultural use as recommended in the updated County Farmland Preservation Plan. An AEA may be part of a broader strategy to protect farmland and promote agriculture and agriculturally-related development.
- ØProgram: Encourage the implementation of the Purchase of Agricultural Conservation Easements (PACE) program, which provides State funding for the purchase of such easements from willing landowners in order to preserve agricultural capacity and conserve unique agricultural resources.
- ØProgram: Update the Kenosha County zoning ordinance to meet or exceed farmland preservation standards in accordance with Section 71.613 and Chapter 91 of the Statutes, in order to maintain a

farmer's eligibility for State income tax credits and to implement the County Farmland Preservation Plan.

- Program: Continue to encourage intergovernmental cooperation to protect farmland, including the use of boundary agreements.
- ØProgram: Work with KABA (Kenosha Area Business Alliance) to develop programs to promote an agricultural economic cluster of farming operations and appropriate agri-businesses on lands designated for agricultural use on the County Land Use Plan Map (Map 65 in Chapter IX).
- Program: Continue to protect lowland portions of environmental corridors and other lowland areas, including wetlands, through enforcement of C-1 district regulations set forth in the Kenosha County General Zoning and Shoreland/Floodplain Zoning Ordinance.
- Program: Continue to protect upland portions of environmental corridors and other upland areas through enforcement of C-2 district regulations set forth in the Kenosha County General Zoning and Shoreland/Floodplain Zoning Ordinance.
- Program: Continue to work with the Seno Kenosha/Racine Land Trust and other NCOs to protect primary environmental corridors, natural areas, and critical species habitat sites through fee simple acquisitions and conservation easements.
- Program: Work to protect environmental corridors and natural areas through County and local plat review processes.
- *ZProgram*: Consider amending the Rural Cluster Overlay District in the County zoning ordinance to require stewardship plans for the management of common open space in conservation subdivisions.
- Program: Support and, where applicable, implement sanitary sewer and stormwater management standards recommended in the regional water quality management plan update and subsequent amendments.
- Program: Incorporate the updated floodplain mapping from the Kenosha County floodplain map modernization project into the County zoning maps following approval of the maps by the DNR and FEMA.
- Program: Continue to administer and enforce floodplain and shoreland regulations included in the Kenosha County General Zoning and Shoreland/Floodplain Zoning Ordinance.
- Program: Continue to implement County ordinance requirements related to land suitability to avoid inappropriate development on severe structural or severe wet soils.
- Program: Maintain, update, and implement recommendations set forth in the Kenosha County Hazard Mitigation.
- Program: Plan as funding becomes available, including acquisition of properties in the floodplain without "buildable" areas.
- ≠Program: Consider amending the Kenosha County General Zoning and Shoreland/Floodplain Zoning Ordinance to address Lake Michigan bluff erosion more comprehensively, and develop bluff setback requirements for new development and redevelopment projects, with assistance from the Wisconsin Coastal Management Program and Wisconsin Sea Grant. (Could be considered at the local zoning ordinance level for the City of Kenosha, Village of Somers and the Village of Pleasant Prairie. Not addressed at this time could pursue if need be.)
- Program: Continue to cooperate with Waste Management/Pheasant Run Landfill to conduct the countywide hazardous household waste collection program, and incorporate other recycling efforts and awareness into the program.
- • Program: Continue to provide education and assistance to citizens on potential environmental

9

problems that may impact human health, including home health hazards such as mold, lead, and asbestos; indoor and outdoor air quality; solid and hazardous waste; and pest control.

- *Program:* Work with local governments and aggregate producers to identify suitable areas with commercially viable sources of sand and gravel. Ideally, suitable areas should be located in sparsely populated areas and not have significant surface natural resources. Exceptions may be considered for innovative mining methods that have minimal impacts on surrounding residents and land uses.
- ✓ **Program:** Update the County Park and Open Space Plan, including updates from the regional natural areas and critical species habitat plan, to maintain eligibility for DNR Stewardship funding.
- Program: Continue the development, enhancement, and management of recreational trail facilities to ensure connectivity of such facilities in Kenosha County including potential water trails, as illustrated in Map 61 and potential area-wide recreational bicycle trails, as illustrated in Map 63.
- • Program: Preserve and maintain structures with significant historical value owned by the County.
- Program: Preserve and maintain sites owned by the County that have significant archaeological value.

#### Land Use Element (Chapter IX)

- Program: Kenosha County will continue to work with Towns to develop land use plans and plan amendments for inclusion in the multi-jurisdictional plan that can be implemented through County land use-related ordinances, and identify and adopt needed amendments to such ordinances.
- Program: Kenosha County will continue to administer and enforce the Kenosha County General Zoning and Shoreland/Floodplain Zoning Ordinance in unincorporated areas in accordance with State and Federal requirements and the land use plan map (Map 65).
- Program: Communities may establish urban and rural design guidelines as a Town ordinance for which compliance may be mandatory (regulatory approach by converting guidelines into ordinance regulations) or voluntary (nonregulatory approach by encouraging developers to follow a design manual). As an integral part of this comprehensive plan and in unincorporated Towns, Towns may establish Town-specific urban and rural design guidelines for residential, commercial, industrial, office, business park, village/town center, recreational, and institutional development, provided said design guidelines are first approved by Kenosha County before a design guideline ordinance is enacted by a Town.
- Program: Encourage a full range of housing structure types and sizes, including single-family, two-family, and multi-family dwelling units, in sanitary sewer service areas to provide affordable housing options for households of all income levels, ages, and special needs projected for Kenosha County in 2035.
- Program: Encourage the development of nursing homes, community-based residential facilities, and other types of assisted living facilities for the elderly and persons with disabilities in appropriate locations.
- Program: The County and affected local governments should cooperatively identify study areas for integrated land use and transportation plans around IH 94 interchanges and prepare plans for these areas to refine the land use development pattern set forth on Map 65.
- Program: Local governments will consider developing neighborhood plans that include a planned street network plan to provide proper guidance to developers for connectivity of collector and land

access streets between subdivisions.

- Program: Encourage and support businesses and agribusiness that use "green" development techniques and focus on renewable, alternative, or sustainable energy resources.
- Program: Kenosha County will work with towns to update County shoreland zoning regulations to comply with pending updates to Chapter NR 115 of the Wisconsin Administrative Code.
- Program: Kenosha County and SEWRPC will continue to provide all inventory and additional planning maps produced for the multi-jurisdictional comprehensive planning process to local governments, on request, to facilitate joint land use planning.

#### Housing Element (Chapter X)

- ≠Program: Kenosha County should study the feasibility of creating a countywide housing trust fund to provide a dedicated source of revenue to support the development and preservation of affordable housing.
- Program: Identify programs and potential funding sources for new programs to assist homeowners in creating more energy-efficient homes and in making needed repairs, including improvements to meet State and Federal lead-safe standards.
- Overnments to enforce State public health Statutes, and County Health Department and local governments to enforce State public health Statutes, and County and local ordinances concerning dilapidated, unsafe, or unsanitary housing that pose a human health hazard.
- Program: Support and consider expanding the Kenosha County Housing Authority programs, including the Housing Rehabilitation Loan Program, the Homestead Opportunity Loan Program, and the Fox River Flood Mitigation Program.
- *Program:* Encourage local and county governments to incorporate Universal Design requirements into local zoning ordinances and building codes.
- Program: Continue to support and expand Kenosha County Division of Aging<sup>1</sup> services and programs, which provide support services and information to elderly and physically disabled residents, and to their families.
- Program: Continue to support nonprofit agencies and Kenosha County's Division of Aging Services "stay-at-home" services to assist elderly and disabled residents living in traditional homes. Aside from personal and home healthcare, services include adult day care, home modification, housekeeping, meal delivery, lawn care, and snow removal.
- Program: Identify causes and solutions for housing shortage as part of county-wide housing initiative.

#### Transportation Element (Chapter XI)

■ *ZProgram:* Kenosha County, in cooperation with local governments, SEWRPC, and State agencies,

<sup>&</sup>lt;sup>1</sup> The Kenosha County Division of Aging Services, through the Aging and Disability Resource Center, provides information, programs, and services pertaining to transportation, healthcare services, elderly housing, meal programs, benefit services, financial assistance, recreation and education programs, and other services for the elderly and disabled.

should prepare a Countywide transit plan, which would analyze and recommend fully coordinated transit improvements and connections within the County and equitable funding for transit services, in lieu of or as an interim measure until a permanent RTA is formed that would provide regional funding and management of transit services.

- Program: Prepare and implement City, Village, and Town neighborhood plans, small area plans, and bicycle and pedestrian plans to provide a coordinated system of bicycle and pedestrian trails, collector streets, and local land access streets.
- ≠Program: Review the recommended transit service improvements set forth in the forthcoming Kenosha Area Transit System Development Plan 2009-2013 and subsequent updates and implement desired recommendations.
- Program: Continue operation of transportation services for persons with disabilities and elderly residents through operation of the Care-A-Van, Volunteer Escort, Discovery Bus, and similar programs through the comprehensive plan design year 2035.
- Program: Develop and implement a detailed bike and pedestrian trail plan for Kenosha County under the guidance of an advisory committee to be formed by Kenosha County. The plan should determine specific locations for bike and pedestrian trails and identify potential links to existing trails in Kenosha County, trails in adjacent counties, and a potential east-west trail in the County.
- ~Program: Consider including facilities for walking and bicycling during the review and approval of
   all development projects, including street and highway improvements, to provide an alternative to
   motor vehicle travel and to promote a healthy lifestyle.
- Program: Continue working with SEWRPC and WisDOT to continue regional planning efforts and to develop methods to promote interconnection between all transportation modes and systems available within the County and the Region.
- Program: Work with SEWRPC, WisDOT, and local governments to comprehensively review and update the Kenosha County jurisdictional highway system plan and to implement its recommendations.
- *Program*: Consider preparing and adopting a highway access management ordinance to regulate access to County highways, and coordinate with local governments to develop consistency between County highway access management regulations and local access management/driveway ordinances.
- ØProgram: Encourage the use of the design concept called "Complete Streets."2
- Program: Continue to maintain existing County and local streets and highways, including resurfacing, reconstruction, and patching; snow clearing; sign maintenance; and mowing, trash removal, and tree trimming within highway rights-of-way.

#### **Utilities and Community Facilities Element** (Chapter XII)

- Program: Continue the cooperative process among DNR, SEWRPC, and County and local governments for coordinated planning of land use, sewage treatment and disposal, stormwater management, and water supply facilities and services.
- • Program: Continue to develop stormwater management plans and ordinances and joint agreements

<sup>&</sup>lt;sup>2</sup> "Complete Streets" are designed and operated to enable safe access for all users, including pedestrians, bicyclists, motorists, and transit riders of all ages and abilities. See www.completestreets.org for more information.





# County

#### BOARD OF SUPERVISORS

#### RESOLUTION NO.

Subject: Resolution authorizing Director of Parks to apply for grant funding from the Wisconsin Department of Natural Resources (WDNR) which will be used for stream restoration work on the Pike River within Petrifying Springs Park.

Original 🗵 Corrected  $\square$  2<sup>nd</sup> Correction  $\square$  Resubmitted  $\square$ 

Date Submitted: 2/24/20	Date Resubmitted:
Submitted by: Matthew Collins	
Fiscal Note Attached $igt X$	Legal Note Attached $\square$
Prepared by: Matthew Collins	Signature:

WHEREAS, Kenosha County created a comprehensive Pike River restoration plan within Petrifying Springs Park; and

WHEREAS, Restoration work will improve water quality, habitat and ecological functioning of the Pike River and control erosion in this urban green infrastructure hub; and

WHEREAS, Phase I work on the Pike River was completed in 2019 which addressed a 3,100 linear foot reach; and

WHEREAS, Kenosha County is seeking funding for Phase II restoration work, which calls for the restoration of 3,280 linear feet along the Pike River streambank within Petrifying Springs Park; and

WHEREAS, the WDNR has grant funding available through the Urban Nonpoint Source and Storm Water Management Grant Program which will be used for stream restoration work on the Pike River within Petrifying Springs Park.; and

WHEREAS, the total amount requested is \$150,000, of which Kenosha County will be obligated to provide 50% match or \$75,000; and

WHEREAS, the matching funds was accounted for in the Kenosha County budget; and

WHEREAS, the WDNR requires County Board approval as a step in the grant process; and

NOW, THEREFORE BE IT RESOLVED, that the Kenosha County Board of Supervisors authorizes the Director of Parks to act on its behalf to submit an application to the WDNR for an Urban Nonpoint Source and Storm Water Management grant, sign documents and take necessary action to undertake, direct and complete the submission of the grant application for these projects.

WDNR Urban Nonpoint Source and Storm Water Management Grant Resolution February 24, 2020 Page 3

Respectfully Submitted:

Committee:

Chairperson Dennis Elverman,

ro John Franco, Vice Chairperson

Laura Belsky 0 Daniel Gagchke Nordigian Mark Michael Skalitzky uhas

Yuhas Monica

Aye	Nay	Abstain	Excused
$\Box$			
			X
X			
$\bowtie$			
X			
V			

WDNR Urban Nonpoint Source and Storm Water Management Grant Resolution February 24, 2020 Page 4

#### FINANCE/ADMINISTRATION COMMITTEE

1

Supervisor Terry W. Rose, Chair	Aye	Nay	Abstain	Excused
Run Lederick, Vice-Chair	X			
Supervisor Jeffrey Gentz	V			
Edward D. Kubichi Supervisor Ed Kubicki				
Supervisor John O'Day	P			
Supervisor John Poole	Ę			
Jeff Wamboldt	$\square$			
V				

# Kenosha County Administrative Proposal Form

1. Proposal Overview           Division:         Parks           Department:         Public Works
Proposal Summary (attach explanation and required documents): Resolution authorizing Director of Parks to apply for grant funding from the Wisconsin Department of Natural Resources (WDNR) Urban Nonpoint Source & Storm Water Management Grant Program which will be used for stream restoration work on the Pike River within Petrifying Springs Park.
Dept./Division Head Signature: DDDDDDDDDDDDDDDDDDDDDDDDDDDDDDDDDDDD
2. Department Head Review
Comments:
Recommendation: Approval 🔯 Non-Approval 🗌
Department Head Signature: RAM Date: 2 -24-20
3. Finance Division Review Comments:
Recommendation: Approval 🔀 Non-Approval 🗌
Finance Signature: Date:
<u>4. County Executive Review</u> Comments:
Action: Approval Non-Approval
Executive Signature: Im Kurze Date: 206/00
Revised 01/11/2001





#### BOARD OF SUPERVISORS

#### RESOLUTION NO.

Subject: Resolution authorizing for grant funding from the Wisco Resources (WDNR) which will be u construct park access in Kenosha Park (KCVMP).	nsin Department of Natural sed to develop trails and
Original 🛛 Corrected 🗖 2 <sup>nd</sup> Cor	rrection $\square$ Resubmitted $\square$
Date Submitted: 2/24/20	Date Resubmitted:
Submitted by: Matthew Collins	
Fiscal Note Attached $igt X$	Legal Note Attached $\square$
Prepared by: Matthew Collins	Signature:

WHEREAS, Kenosha County Parks Division has constructed a parkway, parking lots, storm water retention basins, 30 acres of prairie, trail development, and multiuse dock within Kenosha County Veterans Memorial Park; and

WHEREAS, these improvements were part of the overall master plan to improve Kenosha County Veterans Memorial Park; and

WHEREAS, the overall master plan includes adding improvements to provide recreational amenities to the residents of Kenosha County; and

WHEREAS, WDNR Stewardship grant funding is available to fund the construction of multiuse trail and parkway expansion in Kenosha County Veterans Memorial Park; and

WHEREAS, the total estimated cost of the project is \$1,005,456, of which one half or \$507,728 will be Kenosha County match; and

WHEREAS, if Kenosha County receives the grant, the source of the County match will be included within the proposed 2021 County budget; and

NOW, THEREFORE BE IT RESOLVED, that the Kenosha County Board of Supervisors authorizes the Director of Parks to act on its behalf to submit an application to the WDNR for a Stewardship Grant, sign documents and take necessary action to undertake, direct and complete the submission of the grant application for these projects.

WDNR Stewardship Grant Resolution February 24, 2020 Page 2

Respectfully Submitted:

Committee:

Dennis Elverman, Chairperson

we John Franco, Vice Chairperson

Laura Belsky 20 Daniel Gaschke Mark Nordigiar Skalitzk Michael ulas Monica Yuhas

Abstain

Excused

Aye

Nay

WDNR Stewardship Grant Resolution February 24, 2020 Page 3

#### FINANCE/ADMINISTRATION COMMITTEE

	Aye	Nay	Abstain	Excused
Supervisor Terry W. Rose, Chair	Д			
Supervisor Ronald J. Frederick, Vice-Chair	Å			
Supervisor Jeffrey Gentz				
Gward D. Kubidn Supervisor Ed Kubicki	K			
John O'Day				
Supervisor John Poole				
Supervisor Jeff Wamboldt	$\bigtriangledown$			

# Kenosha County Administrative Proposal Form

<u>1. Proposal Overview</u> Division: Parks Department: Public Works
Proposal Summary (attach explanation and required documents):
Resolution authorizing Director of Parks to apply for grant funding from the Wisconsin
Department of Natural Resources (WDNR) which will be used to develop trails and
construct park access in Kenosha County Veterans Memorial Park.
m
Dept./Division Head Signature: Date: 2.25.20
2 Department Hand Deview
<u>2. Department Head Review</u> Comments:
Commenta.
Recommendation: Approval 🔯 Non-Approval 🗌
Department Head Signature: Date: 2-26-20
3. Finance Division Review
Comments:
Recommendation: Approval 🖾 Non-Approval 🗌
Finance Signature: Date: $2/25/20$
A County Eventius Deview
<u>4. County Executive Review</u> Comments:
Comments.
Action: Approval Non-Approval
Executive Signature: In/aluse Date: 2/26/20
Revised 01/11/2001